

# DEPARTAMENTO DE CIÊNCIAS DA VIDA

FACULDADE DE CIÊNCIAS E TECNOLOGIA UNIVERSIDADE DE COIMBRA

# Environmental driven sexual segregation in a marine predator

Justin da Silva Pereira



# DEPARTAMENTO DE CIÊNCIAS DA VIDA

FACULDADE DE CIÊNCIAS E TECNOLOGIA UNIVERSIDADE DE COIMBRA

# Environmental driven sexual segregation in a marine predator

Dissertação apresentada à Universidade de Coimbra para cumprimento dos requisitos necessários à obtenção do grau de Mestre em Ecologia, realizada sob a orientação científica do Professor Doutor Jaime Albino Ramos (Universidade de Coimbra) e do Doutor Vítor Hugo Rodrigues Paiva (Universidade de Coimbra).

Justin da Silva Pereira

#### ACKNOWLEDGEMENTS

First and foremost, I would like to express my deepest gratitude to my supervisor, Dr. Jaime Albino Ramos for presenting me with such a fantastic thesis theme, and for his guidance, patience, reviews and comments. Secondly, to my other supervisor Dr. Vítor Hugo Paiva, a sincere thank you for his trust and support during this journey, words cannot express enough gratitude for the mentorship, the patience, advice and constant enthusiastic encouragement I received, which made possible the creation of this thesis. Never have I met such dedicate and passionate researchers, you have truly inspired me and I will forever be thankful for showing me amazing work values that I will take with me for the rest of my life. I will never forget your willingness and patience to teach me.

I would also like to thank Felipe Ceia, for the results from isotope analysis, for the guided tour he presented me as soon as we arrived in Berlegas, and for the long conversations we had while sitting on the balcony waiting for the Cory's to arrive. A special thanks to Paulo Crisóstomo; Eduardo Mourato; Tiago Menino and Luís Filipe Correia, the wardens at the Berlenga Natural Reserve, for a great time and extremely good food!

Maria, my constant love and support. Thank you from the bottom of my heart for all your friendship, love and devotion. I am truly blessed and honoured to be able to call you my friend, or as my grandmother would say, my future wife! No words could ever express my gratitude for all you have done these last six years, and for going out of your way without ever thinking twice whenever I was in need! No matter where life takes you, our friendship and love will last forever. I will never be able to express how I feel about you and how you deserve the world at your hands and nothing less. Thank you also for the amazing drawing. I love you.

Jane, my sister from another mister, thank you for all you brought to my life these last couple of years. Thank you for bringing me out of my shell, and introducing me to a world that I didn't know existed. Thank you for your continuous support, for being my confidant and for your friendship and shoulder to lean on. We've made some sweet memories and I love you, simple and clear.

I would also like to take this opportunity to thank each and every member of my circle of friends. Marta for being my support and company whenever I had to be rushed to the hospital, for blessing me with her friendship and her smile throughout all these years. Tânia and Eduardo, for giving me the pleasure to go on so many adventures while searching for treasures. To Macedo, my most recent little brother, whose arrival in my life came filled with laughter and good times, thank you all for all your love and support.

To my friends from Feira, for the good times we have spent together. A special thanks to Moreira for your thoughtfulness, kindness, support and twenty years of friendship. To Joana, my oldest sister, thank you for everything you have done during the past decade. To each and everyone one of you, you mean a lot to me and I value you very dearly to my heart!

I am grateful to all my Biology and Ecology colleagues, especially to every single member of my extended '*Família de Praxe*'. To my multi-cultural friends from the International Master in Applied Ecology (IMAE) and to all of those who slowly appeared in my path during my college journey. Without you guys, my entire experience in Coimbra wouldn't had been as full and rewarding as it was, neither would I have learnt how to call this city, home! For every single smile, hug and memory, thank you!

Vitor. What a crazy last six months it has been! I would like to say a big fat thank you for sticking by my side through good and bad. I know I don't say it nearly enough, but I just wanted to let you know how much I truly love and appreciate you. I hope that you always know how much you mean to me and how thankful I am for all that you do. I truly appreciate it.

No words can describe my gratitude to my wonderful family. I would like to thank an amazing woman, my loving grandmother for always looking out for me, and for every single time she smuggled money under the table, as if she was committing an illegal act, I love you beyond words. Danny, my little peanut, thank you for all your love and support, for every single giggle and laugher you put upon my face, you are truly the best brother one could ever ask for.

Finally but definitely not least I would like to thank the two most important people in this world, my amazing parents Dinis and Ana. Without you, none of this would ever be possible and I would like to thank you for allowing me to realize my own potential and for all the support you two have provided me over the years. It has definitely been the greatest gift anyone has ever given me. I love you guys, thank you for all the unconditional love and encouragement not only during these last two years, but through my entire life. Through thick and thin, no matter how hard life seems to be, it's your love that makes it all possible. You inspire me, and make me the proudest son that has ever walked on this earth. I love you.

## Table of contents

Astract	I
Resumo	III
List of Tables	V
List of Figures	VI
Chapter 1 - Introduction	
1.1 Marine environment and Marine top predators	2
1.2 Procellariiformes seabirds	4
1.3Environmental variability	6
1.4Trophic markers	8
1.5 Tracking devices	11
1.6 Foraging strategies in relation to age and breeding experience	14
1.7 Foraging sexual segregation	16
1.8 Study questions	17
Chapter 2 - Methods	
2.1 Study Area	20
2.1.1 Berlengas archipelago	20
2.1.2 The Atlantic Ocean	22
2.2 Study Species	24
2.3 Fieldwork	26
2.4 Area of Restricted Search (ARS) zones	29
2.5 Habitat use	30
2.6 Environmental data	31
2.7 Stable isotope analysis (SIA)	33
2.8 Statistical analysis	34

## Chapter 3 - Results

3 Results	34
Chapter 4 - Discussion	
4.1 General discussion	46
4.2 Environmental factors driving inter-sexual foraging segregation	48
4.3 Differential effects of the foraging choices on the trophic ecology of both	
sexes	50
4.4 Conservation considerations	51
4.5 Conclusion	52
References	55

### Abstract

A knowledge of pelagic seabird foraging patterns is important to evaluate key areas for marine pelagic top predators. The main objective of this thesis was to describe the sex-driven foraging patterns of a pelagic top predator - Cory's Shearwater, Calonectris borealis - breeding in the small island of Berlengas, Portugal, during the chick-rearing seasons of 2010-2014. We identified the environmental predictors that determine the selection of foraging areas by female and male Cory's Shearwaters and the role of breeding experience in this process. This medium-term study also assessed, in a scenario of climate stochasticity, the ecological impacts of climatic conditions in marine environments and the possible change in the distribution of this species in the North Atlantic, considering the increase in sea surface temperature and given the vulnerability of seabird predators to extreme climatic events. We studied the foraging distribution of fifty-five male and female Cory's shearwaters with GPS tracking devices during the chick-rearing period between 2010 - 2014, and accessed their trophic choices with stable isotope analysis (SIA) of their plasma. The study sample was also divided between experienced and inexperienced individuals using the total number of breeding attempts as a proxy for experience, and the prediction that reproductive success typically increases with breeding age and experience in seabirds. This study benefited from a long-term database of the breeding population, such that minimum age, sex and previous breeding experience were known for most of the individuals. We found spatial segregation of female versus male Cory's Shearwaters as well as inexperienced versus experienced breeders, which increased during the last

Ш

couple of years. Males relied heavily on static variables like the bathymetry of the area, while females were much more explorative, having a different combination and weighting of important variables (i.e. productivity proxies). Females undertook much larger foraging journeys than males, in years of greater environmental stochasticity. Finally, climate stochasticity might have a significant influence on the spatial distribution of the species, exercising greater influence on male and experienced individuals (i.e. the group showing a more static distribution). Nevertheless, the true effects of such large-scale events cannot be encompassed on such a short-term study, making the continuity of monitoring the foraging ecology of this species crucial to understand the impact of climate change on this and other marine taxa.

**Keywords**: Sex-driven foraging segregation, Breeding experience, *Calonectris borealis*.

#### Resumo

Um conhecimento dos padrões da ecologia de aves marinhas, representa uma contribuição importante para compreender quais as áreas de alimentação destas aves e o porquê de estas as escolherem. Permite ainda conhecer, de que modo é que a presença de condições ambientais adversas influencia o comportamento destas aves. O principal objetivo desta tese foi descrever os padrões comportamentais de ambos os sexos de um predador pelágico, tendo como modelo de estudo a Cagarra, Calonectris borealis, reprodutores na pequena ilha da Berlenga, Portugal, durante o período de desenvolvimento das crias de 2010 a 2014. Foram identificados os principais fatores ambientais que influenciam a seleção e os seus padrões de alimentação, e qual o papel do sexo e da experiência de indivíduos nestas escolhas. Este estudo de médioprazo também reflete, num cenário de mudanças climáticas, os impactos ecológicos que estes terão em ambientes marinhos e a qual a possível alteração na distribuição desta espécie no Atlântico Norte, considerando o aumento da temperatura da superfície do mar e a vulnerabilidade destes predadores face a eventos climáticos extremos. Para dar resposta a estes objetivos, utilizamos dispositivos GPS para acompanhar indivíduos desta população durante os quatro anos deste estudo e comparamos os resultados com a sua ecologia trópica através de análises isotópicas. Em seguida, analisamos as diferenças na distribuição espacial e comportamental de cinquenta e cinco indivíduos pertencentes a esta população de Cagarras reprodutoras na costa litoral portuguesa. O grupo foi dividido entre indivíduos experientes e inexperientes usando o número total de tentativas de acasalamento como um indicador para a experiência, e a suposição de que o

sucesso reprodutivo normalmente aumenta com a idade e a experiência em aves marinhas. Este estudo beneficiou de um conhecimento de longo prazo da população alvo, sabendo a priori dados como a idade mínima das aves, o sexo e o historial do sucesso reprodutor para a maioria dos indivíduos. Através da análise de isótopos de azoto e carbono do plasma e sangue destas aves, inferimos qual o efeito da experiência de um individuo na seleção de presas na sua ecologia trófica. Os resultados confirmam a existência de segregações espaciais entre machos e fêmeas, assim como de aves experientes e inexperiente. As principais variáveis ambientais que influenciaram a distribuição espacial de indivíduos do sexo feminino foram a distância à colónia e a temperatura da superfície do mar, fazendo com que adotem um comportamento mais exploratório e pelágico em anos de maior estocacidade. Por sua vez, nos indivíduos do sexo masculino essas variáveis dizem respeito à profundidade da água e das concentrações de clorofila a. Os resultados deste estudo mostram ainda que o aquecimento global pode exercer influência significativa sobre a distribuição espacial da Cagarra, especialmente em aves experientes (que apresentam uma distribuição mais estática). No entanto, os verdadeiros efeitos de tais eventos de grande escala não podem ser englobados num estudo de tão pequena duração, tornando a continuidade de monitorização ecológica desta espécie cruciais para entender o impacto das mudanças climáticas sobre este grupo de animais marinhos.

**Palavras-chave**: Segregação espacial, Experiência reprodutiva, *Calonectris borealis* 

VI

### List of Tables

**Table I** – Mean regional and local environmental predictors in the colonysurroundings of female and male Cory's shearwaters from Berlenga between2010 and 201439

**Table II** – Generalized Linear Mixed Effect Models (GLMMs) testing the effectof the interaction between year and sex on regional and local environmentalpredictors in the colony surroundings40

## List of Figures

Figure 1 – GPS tracking devices CatTraq Travel Loggers 2	27
Figure 2 – Fieldwork procedures at the breeding colony	28
<b>Figure 3</b> – Home range and foraging areas of male and female Cory shearwaters during the chick-rearing seasons of 2010-2014 4	
Figure 4 – Generalized Additive Mixed Model representation 4	4

# Chapter I - Introduction



#### **1.1 Marine environment and Marine top predators**

Marine environment ecosystems are complex adaptive systems, among the most diverse on Earth, linked across multiple scales by flow of water and species movements (Levin and Lubchenco 2008). The immense oceans encompass habitats ranging from highly productive coastal regions to much less productive deep-sea environments. Taking into account the size of such ecosystems, their resources are sparse and scattered over large areas, making their location largely unpredictable (Weimerskirch et al. 2007). Oceans are subdivided into several ecosystems based on different characteristics of depth, oceanography, productivity and populations of organisms that are linked in trophic food chains and webs (Sherman 1993). They also experience seasonal patterns in primary productivity, particularly at higher latitudes, leading to changes in predator distributions. As marine productivity tends to be distributed heterogeneously, with high productive areas located close to specific locations such as shelf edges or coastal upwellings (Ainley and Boekelheide 1990; Bakun 1990; Crawford 2007), marine organisms such as fish are found in patches of different sizes, depending on the process concentrating them and on the specific behaviour of the species. Oceanographic phenomena such as ocean currents, winds or river influx introduce varying complexities in the interlinkages between biotic components and environmental characteristics especially in the coastal waters (Chen et al. 2004; Tweddle et al. 2010; Wetz and Wheeler 2004). Wind-driven coastal upwellings consists on the rise of cold and deep subsurface waters that are rich in nutrients, and contribute for an increase in the density of primary producers such as phytoplankton, which will consequentially attract zooplankton, followed by zoo - and phyto - planktivorous pelagic fish

which in turn will attract top predators such as large fish, cetaceans or seabirds (Malik et al. 2015). Such diversity in vertebrate and invertebrate communities allow top marine predators such as seabirds to specialize, coping with this unpredictable location of prey by adopting specific foraging strategies perfected by strong natural selection processes (Hunt & Schneider 1987; Weimerskirch 2007). Within such diverse and dynamic environments, animals seek highly productive areas, by changing their foraging grounds and strategies, determined by species dispersal capacity and energy requirements, which may vary during the annual cycle (Green et al. 2009). Altering foraging grounds also depends on food availability in order to fulfil their energetic requirements and, consequently, maximizing fitness (Polovina et al. 2001; Péron et al. 2010).

Top marine predators are important top consumers in marine environments, having major influence in ecological processes that occur in these ecosystems (Scheriber and Burger 2001; Werner 2010; Paiva et al. 2013a). Such predator, including marine mammals, large teleosts, seabirds and sharks, occupy high trophic levels in marine habitats, and have been declining worldwide (e.g. Estes et al. 2006; Myers and Worm 2003; Baum et al. 2003; Pauly et al. 1998). Many studies show that the decline of these populations can have cascading effects on lower trophic levels on both coastal and pelagic areas (Myers and Worm 2003; Scheffer et al. 2005; Heithaus et al. 2008). In fact, declines in top predator abundance often alleviate predation pressure on meso-consumers, which indirectly increase the mortality rate of resource species (Myers et al. 2007; Scheffer et al. 2005). The loss of top predators is thus predicted to cause numerical increases in meso-consumers and declines in resource species. Due to the position and importance that top predators undertake in the food chain,

they usually are considered indicators of the status and performance of the marine ecosystems. These conditions also qualify them as good subjects for ecological studies and favour the development of research programs aimed at identifying and analysing any trends that could lead to the better understanding and management of marine ecosystems, potentially preventing deregulation of ecological processes and disruption of ecosystem services (Block et al. 2011). Given the conspicuity of seabirds as marine predators, they play an important role as sentinel organisms because unexpected changes in their numbers, health or breeding success provide an alarm that may indicate an unknown pollution or food supply problem (Furness and Camphuysen 1997).

#### 1.2 Procellariiformes seabirds

The tubenosed seabirds (albatrosses, petrels and shearwaters) are well known for their pelagic wide-ranging lifestyle. These long-living cosmopolitan birds spend most of their life at sea and are tied to small oceanic islands only for breeding (Dell'ariccia et al. 2010). The Procellariiformes order includes four families: Hydrobatidae (storm petrels), Pelecanoididae (diving petrels), Diomedeidae (albatrosses), and Procellariidae (shearwaters), and has the most long-lived species among birds (Bried 2003; Werner 2010). Generally, most species belonging to this group are colonial and gather annually in large numbers at somewhat few locations in order to reproduce (Piatt and Sydeman 2007). They present extreme life history strategies, such as the laying of a single egg per breeding season, followed by a long incubation and chick rearing period (Warham 1990; Schreiber & Burger 2001).

The evolution of aggregated breeding systems, generally referred to as colonies, is believed to have benefited from information exchange, cooperation, efficient defence against predators and several other benefits (Wittenberger and Hunt 1985; Danchin and Wagner 1997; Brown and Brown 2001). Breeding is generally considered one of the most energy-consuming phase because of the high resource expenditure that it involves (egg production, nest attendance etc) and the constraints that it generates. Pelagic birds are true sea travellers during most of the year, but during the breeding season are central place foragers that need to return to the colony regularly, to incubate their eggs or attend their chicks. During this period, they are forced to commute between their colonies and pelagic feeding zones at sea to provision their offspring (i.e. central-place foraging behaviour; Jouventin & Weimerskirch 1990). This strategy imposes energetic constraints which limit foraging range and thus accessibility of certain marine habitats. Breeding occurs generally during summer, when productivity is highest. During the non-breeding season, birds can disperse over wide areas or migrate to completely different habitats as they no longer need to be centralplace foragers (Shaffer et al. 2006; Bost et al. 2009a; Egevang et al. 2010).

Despite the advantages of breeding in large aggregations, there are distinct costs such as competition for resources or disease transmission, and the complex trade-off between costs and benefits leads to large variation in colony size across species, space and time (Wittenberger and Hunt *1985*; Brown and Brown 2001). Although a great understanding of these animal's life style and their functional ecology in environments with high unpredictability of food resources, has been achieved in the last decades, most of the information regarding the group is based on the reproductive phase of their life cycles. Such

knowledge has been gathered especially during the chick-rearing period, when food and energy demand is augmented, and when the birds have their distribution restricted to the surroundings of their breeding colonies, making them easier to handle and track (Paiva et al. 2010a; Haug 2015). Throughout the non-breeding season, seabirds are not bound to return to their nests, and usually take on migratory routes that can cover many thousands of kilometres into remote oceanic areas. Due to the inherent difficulty in equipping and tracking seabirds for a long period of time, and through such distances, information about the non-breeding period is still relatively scarce (i.e. when compared to the breeding season; Wilson et al. 2002).

#### **1.3 Environmental variability**

It is known that seabirds forage over conspicuous regions, where ocean productivity is naturally enhanced due to several oceanographic features and processes, which include upwelling areas associated with continental shelves (Louzao et al. 2006) or seamounts (Morato et al. 2008b); water mass properties like temperature (Paiva et al. 2010b) or salinity (Ainley et al. 2005); processes like tidal currents (Becker et al. 1983; Hunt et al. 1998); fronts (Spear et al. 2001; Bost et al. 2009) and thermoclines (Navarro & González-Solís 2009); distance to shore (Briggs et al. 1987) or colony (Hunt Jr. 1997); and wind conditions (Garthe et al. 2009). Tremblay et al. (2009) concluded that the relative importance of diverse environmental predictors of marine productivity depend on several factors, such as the species considered, sex, breeding status, locality and scale of the study. It is most likely that Procellariiformes take advantage of their dimethyl sulphide (DMS) olfactory capabilities in searching

for advantageous areas (Nevitt 1999; Nevitt et al. 2002), and then might use visual cues to locate prey at smaller scales (Tremblay et al. 2009).

These processes have been affected greatly by climate change, which is closely related to large-scale atmospheric phenomena, correlating changes observed in atmospheric circulation with changes in oceanic circulation. This typically leads to harsh outcomes in biological processes throughout food webs all across the oceans. One of the best known large-scale atmospheric phenomena associated with climate change is the North Atlantic Oscillation (NAO) (reviewed by Stenseth et al. 2003). The NAO refers to a north-south alternation in atmospheric mass between the subtropical Atlantic and the Arctic and therefore involves desynchronised behaviours between the climatological low-pressure centre near Iceland and the high-pressure centre near the Azores (Hurrell et al. 2003). The effects of NAO over the north Atlantic varies regionally (Stenseth et al. 2003). For instance, along the Portuguese Current system a negative NAO index indicate a perceptible decrease in the sea surface temperature (SST), caused by strong winds that toughen the upwelling phenomenon. This in turn can be related to an overall increase in abundance and accessibility of marine organisms from lower trophic levels, to top marine predators (Mann & Lazier 2006).

Paiva et al. (2013a) concluded that dramatic changes in the distribution and foraging behaviour of Cory's shearwaters during 2010, comparatively to previous years seems to have been mostly related to a climatic event that occurred during the winter of 2009-2010. This climatic phenomenon was clearly depicted by a record-breaking negative NAO index (Osborn 2011), which significantly affected the productivity and decreased the abundance of pelagic

prey fish, which in turn altered the foraging and feeding ecology of Cory's shearwaters and decreased their reproductive success. These negative trends in the abundance of pelagic prey cause great concern because not only does the NAO affect these lower trophic organisms but they also suffer the influence of intensive commercial fishing activities. (Paiva et al. 2013a). Overall, It seems that for the Portuguese Current system, moderate either negative or positive values of the extended winter NAO index are indicative of higher prey availability months latter (i.e. spring-summer), when Cory's shearwaters are breeding. While more severe (i.e. far from zero), either negative or positive, extended winter NAO index values leading to a notorious decrease in prey availability, and thus an altered foraging pattern and low reproductive success for Cory's shearwaters (Paiva et al. 2013a; Haugh et al. 2015).

#### **1.4Trophic markers**

Understand and reporting how animals exploit their environment and how they cope with seasonal variation in resource abundance has been a major question in ecology (Johnson 1980; Wilcove & Wikelski 2008). Migratory animals depend on multiple regions (e.g.,non-breeding, breeding and migratory stop-over sites) and therefore these species may be more vulnerable to environmental perturbations than sedentary species (Wilcove & Wikelski 2008; Forman & Godron 1986; Kelly et al. 2005). For example, anthropogenic alteration within a species' breeding range may cause decreased breeding success (Robinson & Wilcove 1994) and disturbance at stop-over sites may affect the ability to refill fat reserves (Blem 1980; Moore et al. 1995). Hence,

conservation management of animal populations depends on an understanding of these trophic and spatial ecology behaviours (Aarts et al. 2008).

As previously stated, marine ecosystems are highly heterogeneous environments in which productivity is controlled by physical features and processes, and the spatial ecology of seabirds at sea will have a direct influence on the prey that these animals exploit and consequently on their diet composition (Haury et al. 1978). The study of seabird foraging behaviour has always been hampered by the problem of assessing at-sea distribution, individuals being particularly difficult to track (Votier et al. 2010). Stable isotopic analysis (SIA) of biological tissues are often used to measure the isotopic signatures of seabirds and thus interpret their trophic choices. The rationale of using SIA is generally based on the assumption that when stable isotope signatures are incorporated in the proteins of consumers, they reflect those of the proteins in their diet in a predictable manner (Post 2002; Bearhop et al. 2004).

Stable isotope signatures can then be a fundamental alternative to the conventional ways of analysing diets, i.e. through collecting stomach contents or faeces (Cherel et al. 2007), and may simplify the monitoring of changes in marine ecosystems. Stable isotope ratios of Carbon ( $^{13}C/^{12}C$ ,  $\delta^{13}C$ ) and Nitrogen ( $^{15}N/^{14}N$ ,  $\delta^{15}N$ ) are most commonly used in seabird stable isotope ecology (Ramos and González-Solís 2012). The use of  $\delta^{15}N$  is based on the trophic richness of  $^{15}N$  as we go up on the trophic web (Forero and Hobson 2003). According to Bond and Jones (2009), in each trophic level the  $^{15}N$  values increase 3 to 5% due to the production of urea, since the  $^{14}N$  is preferentially excreted in comparison with  $^{15}N$ . On the other hand, the use of

 $\delta^{13}$ C on the marine environment is based on the <sup>13</sup>C gradient, because <sup>13</sup>C enriches from offshore to inshore regions, from benthic to pelagic strata of the water column and with decreasing latitude, allowing  $\delta^{13}$ C to behave like a geographical indicator of foraging habitats (Cherel, Hobson & Weimerskirch 2000; Forero and Hobson 2003, Quillfeldt, McGill & Furness 2005; Cherel et al. 2006).

Depending on tissue-specific isotopic turnover, stable isotope measurements reflect average dietary records over days (blood plasma) to years (feathers) and have thus the potential to portrait nutritional variation at different time-scales (Dalerum & Angerbjörn 2005) as isotopic forms are fractioned and incorporated in new formed tissue through diet at specific temporal or spatial scales (Cherel et al. 2007). For instance, feathers allow us to analyse a period of information correspondent to the time of feather growth but, in contrast, red blood cells represents a period of a few weeks and plasma to about 7 days (Cherel et al. 2005; Hobson 2005). To infer geographical positions with isotopic analyses, the most reliable materials are those that are metabolically inactive so they retain signatures during a fixed growth period (Hobson 2005). As reported by Forero and Hobson (2003), keratinous materials such as feathers are particularly suitable because keratin is metabolically inactive and conserves dietary signals integrated over the period in which they grew. Moult patterns of bird feathers are seasonally predictable and consistent over time (Inger and Bearhop 2008; Ramos et al. 2009).

The great benefit of using such techniques over stomach regurgitations for instance, is that it provides not only information about the food ingested in the sort-term (like a snapshot picture of the individual diet) but also the food that

was assimilated by tissues (from short- to long-term depending on the tissue). Conventional dietary analysis are also more prone to misinterpretations of the proportions of some food sources, due to the diverse rates of digestion of different prey types. Lastly the gathering of feather and/or blood samples is less stressful for the bird than the collection of diet samples by flushing their stomach contents (Paiva et al. 2010a).

#### 1.5 Tracking devices

Seabirds spend most of their time at sea and are challenging to observe when not attending nests during the breeding season. Although they are considered the most threatened group of birds worldwide, conservation efforts were traditionally centred on threats faced at their breeding grounds (Ramirez et al. 2008) which are beneficial but highly insufficient, lacking the insight of the quality, location and extent of their feeding grounds which have crucial importance for the breeding success and survival of these marine top predators Research has been therefore biased toward land-based (Davis et al. 2005). observations, with the at-sea biology of smaller species generally limited to counts of travelling and foraging birds from opportunistic or research vessels which has also provided insight into the distribution and at-sea behaviour of these animals. Such studies are time or area restricted and unable to give detailed insights, such as distinguishing breeding status, sex or even species (Grecian et al. 2012), limiting the data and insights of the foraging behaviour of such individuals (Weimerskirch et al. 2005a). Also, the presence of vessels alters the normal behaviour of the birds and are normally associated with high costs (Grecian et al. 2012).

However, knowledge of foraging behaviour is essential to understand both the ecological roles of seabirds and constraints acting upon them in marine ecosystems (Wilson et al. 2002). The most productive and cost-effective way to study the flight and foraging behaviour of birds at sea employs electronic devices attached to individuals (Wilson et al. 2002; Daunt et al. 2003; Garthe et al. 2007). A variety of loggers and techniques have been revolutionizing the study of habitat foraging and selection, being developed and improved during the last 40 years (Grémillet et al. 2000; Hamer et al. 2007; Weimerskirch and Wilson 2000), equipped with increasing availability of remotely sensed data, computation power and the sophistication of analytical methods (Fauchald & Tverraa 2003; Ballance et al. 2006, Tremblay et al. 2009).

Since 1990 there was an upgrade of the technology used to study seabird ecology at sea, with the use of satellite telemetry (platform terminal transmitters [PTTs]), accurate devices (1-3 km) with solar power improved lifespan that do not require recovery for data processing. (Weimerskirch and Jouventin 1990). Presently two types of devices are heavily used to study seabirds: Global location sensing or geolocation (GLS) and global positioning system (GPS). Geolocation uses changes in ambient light levels to estimate sunrise, sunset, day length, and hence, longitude and latitude. The spatial resolution of these devices can be improved with the addition of temperature sensors to record long range movements (Burger & Shaffer 2008). One of the most recent tracking devices to come on line are GPS devices. These are unlimited in range and are capable of much higher resolution and accuracy than satellite transmitters or conventional radio telemetry (Hulbert and French 2001; Hünerbein et al. 2000). As with most new technologies, the first GPS data

loggers were too heavy to deploy on all but very large-bodied seabirds such as albatrosses (Diomedae; (Waugh et al. 2005; Weimerskirch et al. 2002) and gannets (Sulidae; (Grémillet et al. 2004). The possibility of recording locations every second at accuracies within meters of true location and, the rather inexpensive price and small size of such devices have made them suitable enough to be used in several seabird species. The latest equipment, with package sizes in the range of 8-12 g, bring small and medium-sized seabirds (c. 300 g and larger) into the scope of possible applications. Currently, attachment of miniaturized sensors linked to data loggers has been popularized since these loggers do not call for long-distance signal reception and are lightweight devices with unmatched precision useful for identifying key habitat areas. However, as with GPS or GLS recorders, the limitation is that birds have to be recaptured or pass close to a remote data-recovery system to download the information, and thus involves a risk of losing data (Wilson et al. 2007, Burger & Shaffer 2008). The only time where birds faithfully return to the colony is during the breeding season, so most of the information available is restricted to this period of their life cycle. Tracking studies should control for adverse effects of the transmitter load and biases, and although it has been questioned (Barron et al. 2010, Kidawa et al. 2011) Burger and Shaffer (2008) propose a guideline, recognizing that behavioural and fitness changes can be avoided by keeping the transmitter weight below 3% of the bird's body weight (Phillips et al. 2003). The studies performed by using this type of technology has already contributed significantly to conservation planning and monitoring of several species according to BirdLife International (www.birdlife.org/).

#### 1.6 Foraging strategies in relation to age and breeding experience

Marine predator foraging behaviour depends largely on the distribution, abundance and reliability of their prey (Staniland et al. 2006), but also on intrinsic factors such as body mass, sex (Hindell et al. 1991; Kato et al. 2008) and breeding stage (Shaffer et al. 2003). As seen before, marine food resources are scarce and often patchily distributed (Weimerskirch et al. 2007). with this, clutches of a single egg and the development pattern of chicks, predominantly the prolonged nestling period resulting from slow growth, and the large accumulation of fat, are among some of the adaptations to such an unpredictable environments (Boersma & Parrish 1998). Foraging behaviour and flexibility in the diet is particularly important, as it allows individuals to exploit shifting prey diversity and adjust to changing spatio-temporal distributions of prey (Bowen et al. 2006; Montevecchi et al. 2009). Although studies focusing on seabirds during the last decades have multiplied immensely, the vast majority of this work has been focused on breeding individuals (Votier et al. 2011). This tendency is due to the fact that breeders represent an important part of the population and are more likely to return to the colony, increasing the chances for logger retrieval. Seabirds have a long life spans and an extensive period of immaturity (Burger & Shaffer 2008) corresponding up to 50% of the nonbreeding adults of the population (Klomp & Furness 1992). Generally these non-breeders attend the colonies along with the breeders for most, if not all the breeding season, but these inexperienced and failed breeders are not necessarily forced as central place foragers since they have no duties at the colony/nest. Therefore the prospect to adapt a more explorative foraging behaviour at sea and rely on different areas than the rest of the population is

then possible. Immature individuals normally show higher dispersal rates when compared with breeders (Huyvaert & Anderson 2004) and it's generally believed that the lower breeding success of younger birds is at least partially associated to lower foraging success (Forslund & Pärt 1995), but there are very few studies which compare the foraging efficiency of experienced and inexperienced individuals (Weimerskirch et al. 2005a).

However, there is no golden rule to such tendencies. Some exceptions have been observed, showing that young inexperienced wandering albatrosses (Diomedae exulans) had similar foraging success when compared to experienced adults, differing only on their foraging strategies (Weimerskirch et al. 2005b). Some exceptions include the aforementioned study, which found that young, inexperienced wandering albatrosses (Diomedae exulans) actually had similar foraging success to that of experienced adults, but differed in their strategies. Inexperienced birds foraged more intensively and found more prey during the night. In another study by Bunce et al. (2005) on Australasian gannets (Morus serrator), it was interestingly found that inexperienced breeders had lower breeding success only when food availability was scarce, though this was not evident in a later and perhaps more detailed work on the same species (Pyk et al. 2007). Other studies show that immature gannets (Morus bassanus) breeding on the British Isles, (Votier et al. 2011) can disperse widely, potentially exploring other colonies, but mainly acted as central place foragers when compared with experienced breeders. While first time breeders of black-browed albatross (Talassarche melanophrys) had lower reproductive success and lower survival rates when compared with older, more experienced individuals (Nevoux et al. 2007). With such disperse results, it is believed that foraging efficiency

develops and increases with age and experience (Zimmer et al. 2011; Le Vaillant et al. 2013; Gutowsky et al. 2014), possibly leading to the notion that some species have such an extended period of immaturity that they are efficient foragers by the time they start breeding (Weimerskirch et al. 2005a; Weimerskirch et al. 2014).

#### **1.7 Foraging sexual segregation**

Segregation of males and females is particularly common in marine central place foragers during the breeding period, when foraging ranges are restricted by the need to return repeatedly to the breeding site to care for offspring (Page et al. 2005, Weimerskirch et al. 2009). Sexual segregation is thought to reveal competitive exclusion by the dominant sex, or to reflect niche specialisation (Phillips et al. 2004) but could also be a consequence of differing parental roles (Thaxter et al. 2009, Elliott et al. 2010) or differences in the nutritional requirements of males and females as proposed by Lewis et al. (2002). Many studies show that males and females exploit different prey species or habitats, reflecting in between-sex differences in isotopic signatures (Bearhop et al. 2006, Phillips et al. 2011).

Foraging segregation can occur at various spatial scales, ranging from differences in local habitat use to broad geographical distributions (Catry et al. 2005). A recent study by Cleasby et al. (2015) provides clear evidence of sexual segregation in northern gannets (*Morus bassanus*), where males and females differed in their usage of mixed and stratified waters, proving sex-specific habitat segregation across tidal mixing regimes. Other sexual differences in the foraging behaviour of seabirds are often related to sexual size dimorphism

found in many species such as the giant petrels (Macronectes spp; Gonzáles-Solís et al. 2000) Wandering Albatross (Diomedea exulans; Weimerskirch et al. 1993; Weimerskirch 1995) and Gray-headed Albatross (T. chrysostoma; Phillips et al. 2004). In some seabirds, sexual dimorphism in body mass and wing morphology is thought to play a functional role in flight performance and is used to explain differences in distribution of males and females at sea at least for part of the year (Phillips et al 2004). However, sexual differences in size and shape may be poor predictors of differentiation in the way male and female seabirds exploit the marine environment. In some species with considerable sexual dimorphism, such as the Cory's Shearwater (Calonectris borealis) recent studies show that pronounced sexual size dimorphism in bill size, body mass and wing-length has no apparent connection to foraging behaviour and feeding ecology, at least during the stage of incubation (Navarro et al. 2009; Ramos et Therefore inspecting other stages of this species life cycle, is al. 2009). necessary to understand if sexual segregation and sexual behaviour is due to sexual dimorphism or environmental factors such as food resources. Moreover, the influence of sex on the feeding ecology of seabirds may also be related with the experience of the individual, and, in this study we try also to relate these two variables, sex and breeding experience, in describing the foraging ecology of the birds.

#### **1.8 Study questions**

We deployed GPS-loggers in male and female (also inexperienced and experienced) Cory's shearwaters during September of 2010 – 2014 (i.e. mid chick-rearing period), in order to disentangle possible intersexual segregation

on the foraging strategies, at-sea distribution and trophic ecology of this species. We specifically wanted to answer a three-fold question: (1) Do female Cory's shearwaters differ from males in their foraging strategies and distribution? Until now, most studies reported the inexistence of inter-sexual differences (e.g. Navarro & González-Sólis 2009, Paiva et al. 2010a, but see Ramos et al. 2009 and Navarro et al. 2009 for a counterpoint), especially during the chick-rearing phase when the task of provisioning the growing chick is equally shared between sexes; (2) Will both sexes react differently to life history trait factors, such as environmental stochasticity and breeding experience? We expect females to react more obviously to annual changes of productivity in the colony surroundings, and thus exploit more pelagic waters, like they do during the pre-laying exodus when they segregate from males (Paiva et a. 2013a, Haug et al. 2015). Moreover, inexperienced individuals should exhibit higher values on foraging effort parameters (e.g. maximum distance to colony), especially during years of poor productivity on the colony surroundings (Haug et al. 2015); (3) Will the inter-sexual foraging segregation translate into isotopic segregation and differential body condition between sexes? In this species, like for other marine predators, spatial segregation usually leads to isotopic segregation, through the exploitation of different baseline isoscapes (Graham et al. 2010), through the choice of feeding on isotopically different prey species (Paiva et al. 2010b) or a combination of both. A higher foraging effort usually results into lower adult body condition and overall breeding success (Paiva et al. 2013a).

# Chapter 2 - Methods



#### 2.1 Study Area

#### 2.1.1 Berlengas archipelago

The Berlengas archipelago is located in the Portuguese coast, at approximately 10Km west of the town of Peniche, in the north Atlantic. The largest Island of the archipelago is the granitic skerry called Berlenga Island (39°12'40''49N, 09°30'29''W), that reaches an altitude of 88m, with a maximum length of 1,5Km and a total area of 78,8ha. Two groups of smaller Islets called Estelas and Farilhões are also part of the archipelago and, together with Berlenga, are the three main dry land extensions of the area. The archipelago reached the status of natural reserve in 1981 by the Portuguese government and since then, the islands passed through successive improvements on total area covered and conservation importance, which culminated in June 28th 2011, when the Berlengas Natural Reserve (R.N.B.) was included in the World Network of Biosphere Reserves (W.N.B.R.), under positive ruling of UNESCO (Santos et al. 2012).

The entire archipelago presents high biodiversity, with 76 fish species currently reported in the reserve area (Rodrigues et al. 2008). This, allied with the favourable combination of bathymetric features and ocean and wind circulation (namely the Azorean anti-cyclone and the Portuguese continental shelf upwelling), characterizes the area as rich feeding and breeding grounds for several seabird species (Paiva et al. 2010b; Werner 2010). Berlenga features the only breeding populations of pelagic seabirds in continental Portugal: the Cory's Shearwater (*Calonectris borealis*), and the Madeira Storm-Petrel (*Oceanodroma castro*), the former only in Farilhões. Presently, the archipelago hosts approximately 850 breeding pairs of Cory's Shearwaters,

distributed among Farilhões Islets (500-550 pairs) and Berlenga Island (300 pairs) (Lecoq et al. 2011). The European Shaq (Phalacrorax aristotelis), Lesser Black-backed Gull Larus fuscus, and until recently, the critically endangered Common Murre Uria aalgae also attended breeders on the island. The most abundant bird is the Yellow-legged Gull (Larus michahellis) which possibly undertakes a negative effect on the other seabird populations as stated by Lecoq et al. (2011) when they registered predation of Cory's shearwater eggs at Farilhões islets. Other limiting factors for the presence of seabirds on Berlenga Island are the introduced mammals: Black rats, Rattus rattus, and wild rabbits, Oryctolagus cuniculus (Amado 2007). It is known that the presence of rats and other introduced mammals can lead to the decrease of population numbers or even to the extinction of other species including seabirds (Towns et al. 2006; Jones et al. 2008). The archipelago is not only an important breeding ground but its marine area is also important during spring (March) and autumn (September) migrations of the Northern gannet, Morus bassanus, which is regularly seen in flocks of several thousand individuals. There are also observations of a Critically Endangered species, Balearic shearwater, Puffinus mauretanicus, in large flocks passing near Cape Carvoeiro (Ramirez et al. 2008).

In 2011, the Berlengas Natura 2000 site (SPA) was enlarged to include a significant proportion of its marine area. Linked to this site extension, the Portuguese nature conservation agency (ICNF) launched an initiative to develop a management plan for the new area. Unfortunately, the baseline information proved to be insufficient and clear planned actions were lacking. As a result, the LIFE + Berlengas, launched on June 1<sup>st</sup> with a total duration of four

years was created, coordinated by the Portuguese Society for the Study of Birds (SPEA), in partnership with the Conservation Institute for Nature and Forest (ICNF), the Municipality of Peniche (CMP), the Faculty of Social Sciences and Humanities (FCSH) of the Universidade Nova de Lisboa and with an external observer the School of Tourism and Maritime Technology (ESTM), the Polytechnic Institute of Leiria.

LIFE Berlengas aims to monitor the fauna and flora of the archipelago, control and eradicate invasive species of plants and mammals and implement a sustainable management strategy of natural values, contributing to the conservation of a vast area that includes the Natura 2000 network. Management of seabirds also take place, as monitoring the breeding seabird species (Cory's shearwater, Madeira Storm petrel, Cormorant among others) as well as augmenting the number of artificial nests for Cory's shearwater and storm-petrel, individual tracking of species and metal ringing of these birds, are also included in this project. (http://berlengas.eu/pt/enquadramento).

#### 2.1.2 The Atlantic Ocean

When studying top marine predators such as the Cory's Shearwater, the study area is greatly enlarged since most of the tracking data from their migratory processes extends the surrounding colony area to cover large portions of the Atlantic Ocean, as individuals are often present in coastal areas of the North and South America as well as the African coast. Oceanographic characteristics over such large areas are under influence of several environmental factors, showing remarkable variations in ecological aspects, such as sea surface temperature and marine productivity which, in turn, can

play a significant role in species distribution and behaviour (Warham 1996; Louzao et al. 2006; Paiva et al. 2010c).

The North Atlantic Basin is under influence of the North Atlantic Gyre, one of the five major oceanic gyres. It is a circular system of ocean currents that stretches across the North Atlantic from near the equator almost to Iceland, and from the east coast of North America to the west coasts of Europe and Africa. The composing currents of the North Atlantic Gyre include the Gulf Stream in the west, the Canary Current in the east, the North Atlantic Current in the north and finally the Atlantic North Equatorial Current in the south, forming a clockwise rotating subtropical gyre (Barton 2001).

This gyre is particularly important for the central role it plays in the thermohaline circulation, bringing salty water west from the Mediterranean Sea and then north to form the North Atlantic Deep Water, as well as nutrient-poor warm water extracted from subtropical areas by the Gulf Stream, and nutrient-rich cold water injected into the system via the Arctic Labrador Current (Barton 2001). This cycling profile is not the same throughout the year, with seasonal variations occurring during summer. This effect is caused by the increase of the sea surface temperature (SST), and results in a significant shift of productivity values of areas close to the Portuguese coast towards areas located in the Arctic Circle (Paiva et al. 2010b; Soares 2013). Consequences such effects on the at-sea distribution and behaviour of Cory's Shearwater in the North Atlantic can be found throughout the literature (e.g. Granadeiro et al. 1998; Paiva 2009; Roscales et al. 2011), although it's generally focused on the breeding period.

#### 2.2 Study Species

The Cory's Shearwater (*Calonectris borealis*) is a colonial, medium sized long-distance migrant procellariform. Like most other Procellariformes, they show no sexual dimorphism in plumage characters, however, sexual dimorphism in bill size and shape, wing length, and overall body size is considerable. Nevertheless, accurately sexing a bird by analysing a single morphometric variable has shown to be almost impossible (Granadeiro 1993, Thibault et al. 1997, Navarro et al. 2009). Until very recently (2014), we could consider two subspecies, Scopoli's shearwater and Cory's shearwater (the Mediterranean *Calonectris diomedea diomedea*, and the Atlantic *Calonectris diomedea borealis* respectively), that are now split into two distinct species following Del Hoyo et al. 2014 (http://www.birdlife.org/). They are nocturnal on their breeding grounds, and in late afternoon birds can be observed waiting for darkness at sea in front of their colonies, in flocks of hundreds or thousands of individuals, before coming onshore (Warham 1990).

*C. borealis* migrates through long trans-equatorial migration routes to move between non-breeding and breeding areas. During the non-breeding season (December-February) they migrate to productive areas located in the South Atlantic which are associated with the Benguela, Agulhas, Brazil and Canary Currents (González-Solis et al. 2007; Ramos et al. 2012). During the breeding season (March-October) Cory's shearwater migrate and breed in the North Atlantic archipelagos such as Berlengas, Azores, Madeira and Canary archipelagos (Navarro et al. 2007; Paiva et al. 2010b).

Their reproductive behaviour is characterized by a great energetic investment from both parents, spread throughout the 8 months of the breeding

cycle, with a long egg incubation period (54 days) and a very long chick rearing period (90 days). During this period, the parents take alternate foraging trips to provide food for the young and restock their own nutritional necessities, often travelling tens to hundreds of kilometres from the breeding site on a single journey (Magalhães 2008). Their food regime consists mainly on epi - and - mesopelagic fish and also on squid (Granadeiro et al. 1998; Xavier et al. 2011).

At the start of the breeding season – pre-laying period - Cory's shearwaters begin to attend their nesting colony around one month prior to laying. These birds present high levels of philopatry, and thus tend to maintain the same nest of previous years, and couples are also usually faithful for life. Males will arrive first and attend the colony more frequently than females, partly in order to protect the selected nest against other conspecifics and copulate. Thereafter they leave the nesting area to feed, replacing the energy lost during migration from the non-breeding areas and stocking up on nutritional reserves that will sustain them through the early stages of the reproductive process (Werner 2010, Paiva et al. 2013a).

Females embark on an approximate twenty day journey (Jouanin et al. 2001) a pre-laying exodus after copulation, key to build up body reserves to form and lay their egg. This departure starts in early May and after their return to the colony, in late May, females lay the egg which will be incubated in shifts by the breeding pair during almost two months (Paiva et al. 2010b). This dual effort of biparental care also extends to the high energy demand period of chick-rearing, after the eggs are hatched (starting at the end of July). To respond to these high energetic needs, the foraging strategy employed by the species is based on a cycle between short (1-2 days) and long trips (3-9 days), with short

trips used to provide for the chick, while long trips are performed to replenish the adult's nutritional reserves. (Magalhães et al. 2008; Navarro and González-Solís 2009; Paiva et al. 2010a; 2010b; 2010c). This strategy allows birds to balance the constraint of regularly visiting the colony on the one hand, and accessing better fishing areas farther from the colony on the other.

As the chick rearing process progresses, both the frequency of food input and degree of digestion by the parents decrease (Ramos et al. 2003). By the end of September, the chick will stop growing and a reduction in the overall body size will be compensated by wing growth. This process lasts until late October and early November when chicks finally fledge to start exploring the ocean at night (Warham 1990). During winter, the species travels thousands of kilometres to feed in warmer climates, being found mainly in South Africa, Brazil, and southern central Atlantic (Camphuysen & Van Der Meer 2001; Ramos et al. 2009b)

#### 2.3 Fieldwork

The tracking study was conducted on Berlenga Island located in the Portuguese coast (39° 23' N, 9° 36' W), during September (chick-rearing period data) of 2010 – 2014. GPS tracking devices CatTraq Travel Loggers (Fig. 1) (Perthold Engineering LLC) were employed as GPS-loggers, as these gadgets seem to provide the most accurate data, with an error of meters (Ramirez et al. 2008). This specific device (44.5 \* 28.5 \* 13mm) weighs 15g and contains a SiRF StarIII chipset, a patch antenna and an 180mAh Lithium-ion battery. Devices were stripped of their original plastic case and sealed with a thermo-

retractile rubber sleeve for waterproofing. Loggers weight represented between 1.9% and 2.7% (median = 2.5%) of the birds weight.

Devices were set to record data each 5 minutes, with loggers' batteries draining out in about 15 days. The study colony is situated on the eastern side of the "Old Island" of Berlenga where approximately 130 pairs of Cory's shearwater nest in rock crevices, burrows and (mostly) artificial nests.



**Figure 1** - GPS tracking devices, CatTraq Travel Loggers employed as GPS-loggers.

Birds were captured during the night at their nest sites, weighed and individually identified by their ring numbers. GPS loggers were then attached using TESA® tape (Wilson et al. 1997) to the contour feathers along and in between both scapula's (Fig. 2). As an extra security measure we glued the tips of each tape stripe used to attach the logger. The birds were then returned to their nests, this process took less than 10 minutes in order to minimize the overall stress. At logger retrieval, a blood sample (Fig. 2) of about 0.5 ml was collected from the tarsal vein of each individual, for evaluation of its trophic choices during the tracking period, through stable isotope analysis (SIA; trophic ecology).

The 55 tracked birds (N = 27 female and N = 28 male Cory's shearwaters) were divided into experienced and inexperienced individuals using the total number of breeding attempts as a proxy for experience, following indications of previous studies (Jones & Ryan 2014; Froy et al. 2015; Haug et al. 2015) and the prediction that reproductive success typically increases with breeding age and experience in seabirds (e.g. Forslund and Pärt 1995). Our study benefited from a long-term database of the breeding population, such that minimum age, sex and previous breeding experience (i.e. fledging success) were known for most of the individuals (Lecoq et al. 2011).



**Figure 2 -** Fieldwork procedures at the breeding colony (A) Process of logger deployment; (B) Collection of blood samples.

Thus, birds included in this study were categorized as inexperienced ( $\leq 2$  years of breeding successfully; N = 26) and experienced (> 2 successful years; N = 29) individuals, based on the frequency distribution of the historical breeding success records. The breeding scores extended back to 2005 for our study site, and we considered the 7-year breeding success of the individuals, prior to our study (2005–2010). The former assumption is supported by a

positive significant correlation (Spearman  $r_s = 0.77$ , N = 55, P < 0.001) between estimated age of individuals and chicks that fledged by each individual per breeding attempt since 2005.

Each year, the tracked birds were measured (body weight and wing length) in order to calculate their body condition index (BCI). This index was obtained from the residuals of the linear regression of body weight on wing length, a measure of structural size (Brown 1996). BCI is therefore a measure of mass corrected for size and is considered an indicator of energetic reserves.

#### 2.4 Area of Restricted Search (ARS) zones

Fauchald & Tveraa (2003) developed a technique, named First Passage Time (FPT) to assess the spatial scale that animals use to encounter their prey. FPT is, by definition, the time required for an animal to pass through a circle with a given radius r. By moving this circle along the path of the animal, we will obtain a scale-dependent measure of search effort and therefore the behavioural response of an individual in the environment. Because top marine predators usually forage in a patchy and hierarchical environment (Fauchald 1999), increases in the turning rate and/or decreases in speed of its foraging path should be related to the so-called Area Restricted Search (ARS) behaviour. ARS will then appear as an individual reaction to changes in the resources availability and distribution, by increasing the residence time in the productive patch (Fauchald & Tveraa 2003).

Zones of Area Restricted Search (ARS) were estimated applying First Passage Time (FPT) analysis, following (Fauchald & Tveraa 2003) and using software R 3.0 (R Development Core Team 2014). Usually, 'in water' positions

result in very small-scale ARS zones (<100 m diameter), which considerably increase the variance in FPT and can camouflage larger-scale ARS zone (Weimerskirch et al. 2007). To address this problem, we removed bouts on the water and interpolated locations to obtain a distance interval of 0.1 km for FPT analysis (Pinaud 2008). We considered positions with speed < 3 km  $h^{-1}$  as resting or preening behaviours on the water or inland, after inspection of the frequency distribution of speeds. Following the recommendations of (Pinaud 2008), FPT analysis was performed in two steps: 1) to detect large-scale ARS we run the analysis on the whole path, estimating the FPT every 1 km for a radius r from 1 to 50 km; 2) to detect small spatial scale events we run again FPT analysis every 0.1 km for an r varying between 0.1 and 10 km. The plot representing variance in log (FPT) as a function of r allowed us to identify the ARS scales by peaks in the variance. In this calculation, FPT was log transformed to make the variance independent of the magnitude of the mean FPT (Fauchald & Tveraa 2003). It is also possible to locate where the bird entered an ARS zone and the time spent on that area by plotting FPT values where a peak of variance occurred as a function of time since departure from the colony. ARS locations were also used to feed the General Linear Additive Models (GAMMs).

#### 2.5 Habitat use

GPS locations of each bird where ARS behaviour was detected (ARS zones) were examined under the *adehabitatHR* R package (Calenge 2006) generating Kernel Utilization Distribution (Kernel UD) estimates. The most appropriate smoothing parameter (h) was chosen via least squares cross-

validation for the unsmoothed GPS data, and then applied as standard for the other datasets and grid size was set at 0.05° (to match the grid of environmental predictors). We considered the 50% and 95% kernel UD contours to represent the core foraging areas (FR) and the home range (HR), respectively.

The extent of within-year overlap between male and female home ranges was estimated using Bhattacharyya's affinity (BA: Bhattacharyya 1943), which ranges from 0 (no overlap) to 1 (complete overlap). Using BA as a measure of spatial overlap, we used a randomization technique to test the null hypothesis that there was no difference in the spatial distribution of males and females in each year of the study. If the null hypothesis was true, the magnitude of the overlap between males and female 50% and 95% kernels should not differ significantly from that calculated if sex were randomly assigned. Therefore, for each year the sex of each bird was randomly assigned using the same sex ratio as the observations in that year. In total, we generated a null distribution for BA based on 1000 randomizations of our dataset in order to test whether the overlap between male and female home-ranges was significantly different than expected. P-values were determined by the proportion of random overlaps that were smaller than the observed overlap, if the observed overlap was smaller than all 1000 randomly generated overlaps, then p was  $\leq 0.005$  (see Breed et al. 2006 for a similar approach). More details on BA and other measures of spatial overlap can be found in Fieberg & Kochanny (2005).

#### 2.6 Environmental data

The extended winter North Atlantic Oscillation (NAO) index was used as a large-scale environmental predictor for the North Atlantic area, and specifically

for the Western Iberia Upwelling Ecosystem (WIUE). The NAO index refers to a north-south alternation in atmospheric mass between the subtropical Atlantic and the Arctic, and thus involves out-of-phase behaviour between the climatological low-pressure centre near Iceland and the high-pressure centre near the Azores (https://climatedataguide.ucar.edu/climate-data/hurrell-northatlantic-oscillation-nao-index-station-based). We also used some small-scale environmental predictors, such as chlorophyll a concentration (CHL) and SST data, downloaded from http://oceanocolor.gsfc.nasa.gov/, as daily night-time products with a resolution of 0.04° (approx. 4 km) in the SMI-HDF format. Bathymetric data (BAT), taken as water depth, was downloaded from the ETOPO2v2 database at a spatial resolution of 0.03° (approximately 3 km; http://www.ngdc.noaa.gov/mgg/fliers/01mgg04.html). HDF files were converted to raster using the Marine Geospatial Ecology Tools in ArcGIS 9.2 (Roberts et al. 2010), and then to ASCII to create composites. All composites were constructed using the freeware R environment (version 2.14, R Core Team 2014) and mosaic function of the raster package. Spatial gradients of SST, CHL and BAT (SSTG, CHLG and BATG, respectively) were obtained by estimating the proportional change (PC) within a surrounding  $3 \times 3$  cell grid using a moving window as follows:  $PC = [(maximum value - minimum value) \times 100/maximum$ value] (Louzao et al. 2006). SSTG and CHLG are believed to be good indicators of oceanic fronts, while the BATG was used as a proxy for slope. Additionally, two more static variables were generated. Distance to land (DLAN) was calculated using the distance tool in the ArcGIS 10.1 spatial analyst toolbox.

#### 2.7 Stable isotope analysis (SIA)

Stable-nitrogen isotope ratios (<sup>15</sup>N: <sup>14</sup>N, expressed as  $\delta^{15}N$ ) and stablecarbon isotope ratios (<sup>13</sup>C: <sup>12</sup>C, expressed as  $\delta^{13}$ C) on plasma and red blood cells of Cory's shearwater were assessed to investigate the effect of experience on their foraging ecology and prey selection. The ratios represent the prey ingested in the past few weeks before the blood sample. The  $\delta^{15}$ N is mainly used to define the trophic position of the consumer, while  $\delta^{13}$ C reflects the foraging habitat of the consumer (Inger & Bearhop 2008, Ceia et al. 2012). It is assumed that potential intraspecific differences in assimilation efficiency or physiology, does not impact the blood isotope values significantly (Votier et al. 2011). There is a gradient of high to low values of  $\delta^{13}$ C from coast to offshore due to the organic enrichment at the coast that is gradually diluted. Red blood cells (RBC) are regenerated every 12-22 days while plasma has a turnover rate of about 7 days, therefore they represent prey ingestion in different time scopes: RBC reflects the trophic ecology the last few weeks, and plasma reflects choices made in the last trips before sampling (i.e. around 7 days; Inger & Bearhop 2008).

Each of the tracked birds was sampled upon return from a foraging trip. Blood samples (1 ml) were collected from the tarsal or brachial vein using 25gauge needles under license. Blood samples were then separated into plasma and red blood cells (hereafter termed RBC) by a centrifugation at 12000 rpm for 15 min, within 2-4 hours of sampling and stored frozen at –20 °C until preparation for analysis. Successive rinses with a 2:1 chloroform/methanol solution were performed on the plasma samples in order to deplete it for lipids, which may disturb the results (Cherel et al. 2005b). Plasma samples were dried

in an aspirating hood for 48h at 60°C for the ethanol to evaporate. Isotope ratios of carbon and nitrogen were then determined through standard methodology (Bearhop et al. 2006, Phillips et al. 2009) by continuous-flow isotope ratio mass spectrometry, using an EA-IRMS (Isoprime, Micromass, UK). The analytical precision for the measurement was 0.2% for both carbon and nitrogen. All values presented are means  $\pm 1$  SD unless otherwise stated.

#### 2.8 Statistical analysis

Generalized Linear Mixed Models (GLMMs) tested the effect of (1) year (2010 – 2014), (2) sex and, (3) the interaction between 1 and 2 (i.e. independent variables) on the (1) regional and (2) local environmental predictors, (3) foraging trip characteristics, (4) habitat of foraging areas, (5) trophic ecology and (6) fitness parameters (i.e. dependent variables). Trip identity was nested within the individual as a random term to avoid potential pseudo-replication problems, since all individual birds performed multiple trips. Gaussian distribution of error terms and a log-link function were used in the modelling. Post-hoc multiple comparisons with Bonferroni correction were used to identify significant differences between categories of each independent variable. R packages used in the GLMMs were *Ime4* (Bates et al. 2014) and *ImerTest* (Kuznetsova et al. 2014).

When modelling the occurrence of ARS behaviour (First Passage Time – FPT – duration) in male and female Cory's shearwaters we used GAMMs to (1) select the most parsimonious models explaining FPT and (2) estimate smoothers for each of the environmental parameters for the top-ranked models ( $\Delta$ AICc < 2). GAMMs combine the utilities of linear mixed models (Pinheiro &

Bates 2000) and generalized additive models (Hastie & Tibshirani 1990) so that random factors, fixed factors and nonlinear predictor variables can all be estimated in the same statistical model. We developed separate models for male and female birds and included (1) year, (2) breeding experience and (3) all different environmental predictors of productivity (e.g. SST) as fixed factors, trip identity within bird identity as a random term (to account for pseudoreplication issues).

As part of the gam functions within the R package mgcv (Wood 2002) the smoothing parameter is chosen automatically using generalised cross-validation (GCV). In order to model spatial auto-correlation we included an isotropic thin plate spline which is set up as a two-dimensional smoother based on both x and y coordinates (in R this would be specified as s(x,y)). Incorporating a spatial smoother is one means of modelling a spatial trend within a model, more details on this approach can be found in Wood (2002). Prior to modelling we examined correlations between all environmental variables in order to ascertain whether collinearity may have occurred. We assumed that a correlation of greater than Spearman correlation:  $r_s = 0.5$  was problematic, and thus the environmental predictor (from the pair of highly correlated ones) which produced the highest Akaike Information Criteria (AIC) value on a univariate analysis was excluded. Initially we restricted GAMMs to a maximum of 5 knots to prevent over-fitting, however if GAMMs failed diagnostic checks we increased the number of knots until these checks were satisfactory. For the spatial smoothers in the models we used the default settings in the mgcv package (Wood 2002) to estimate the number of knots required. When performing GAMMs, minimum adequate

models were selected by backwards selection, using *K*-fold cross-validation, where K = 5, following Hastie & Tibshirani (1990).

To establish the isotopic niche among periods with the stable isotope data we applied the recent metric SIBER (Stable Isotope Bayesian Ellipses in R), which is based in a Bayesian framework that confers a robust comparison to be made among data sets concerning different sample sizes (Jackson et al. 2011). The area of the standard ellipse (SEAc, an ellipse that has 40% probability of containing a subsequently sampled datum) was adopted to compare between inexperienced and experienced bird isotopic signatures and their overlap in relation to the total niche width (both groups combined), and a Bayesian estimate of the standard ellipse and its area (SEA<sub>B</sub>) to test whether group 1 is smaller than group 2 (i.e. p, the proportion of ellipses in inexperienced birds that were lower than in experienced individuals; see Jackson et al. 2011 for more details). All the metrics were calculated using standard.ellipse and convexhull functions from SIBER implemented in the package SIAR (Stable Isotope Analysis in R; Parnell et al. 2010) under R 2.15.2 (Core Team 2014). All data are presented as mean ± 1 SD, unless otherwise stated. Results were considered significant at  $p \le 0.05$ .

## Chapter 3 - Results



#### 3 Results

During 2010, 2011 and 2013 the NAO index (Jun - Aug) was on average 5.7 values significantly lower and the SST within 200km off Berlenga was 2.8 °C significantly higher when compared to 2012 and 2014. During the same 3 years, birds travelled ~ 187.3 km significantly further from their colony and spent more 14.1 % of time in foraging areas when compared to 2012 and 2014. Moreover, females travelled ~101.8 km significantly further from their colony and spent more 18.5 % of time in foraging areas when compared to male Cory's shearwaters (Table I and II, Fig. 3). SST and ASST were on average 3.2 and 4.1 °C significantly higher, respectively, in 2010, 2011 and 2013 than in 2012 and 2014, while CHLA was 1.1 mgm<sup>-3</sup> lower on 2010 when compared to the other four years. The plasma carbon and nitrogen signatures were 2.1 and 1.5 ‰ significantly lower and higher, respectively, in the years 2010, 2011, 2014 than in 2012 and 2013. Females showed a plasma nitrogen signature 2.1 ‰ lower and a plasma SEAb 1.2 units higher than males. The adult's BCI was 0.6 significantly lower in 2010, 2011, 2013 than in 2012, and 2014, while females had a 0.7 lower BCI than males.

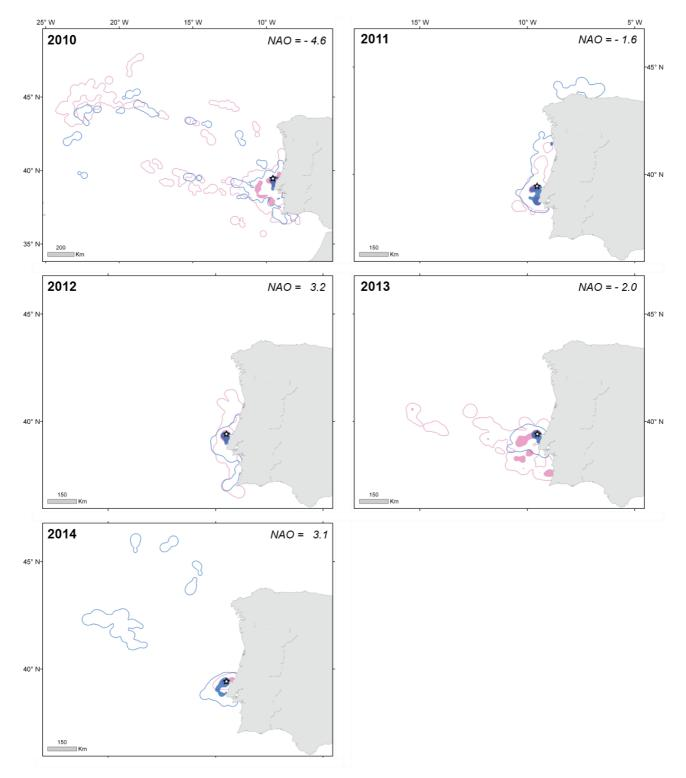
During 2010, 2011 and 2013 there was a significantly smaller proportion of overlaps between sexes for both the 50% and the 95% Kernel UD. During 2012 and 2014, the percentage of overlap between sexes was high (>42.8%) and non-significantly different (Table III).

Environmental predictors are for summer (June-September) of each year, unless otherwise stated. SEAb - Bayesian approximation of the Table I. Mean (±SD) regional and local environmental predictors in the colony surroundings of female and male Cory's shearwaters from Berlenga between 2010 and 2014; foraging trip characteristics, habitat of foraging areas, trophic ecology and fitness parameters of both sexes. Extended winter (december-march) North Atlantic Oscillation (NAO) index according to Hurrel 1995 (https://climatedataguide.ucar.edu/ climatedata/hurrell-north-atlantic-oscillation-nao-index-station-based). FA – core Foraging Area; 50% Kernel Utilization Distribution (50 UD). standard ellipse area (see Jackson et al. 2011 for more details on these metrics of isotopic niche width). Values are mean ± SD.

									UC	1014
	20	ΛΤΛΖ	77	TTOT	7107	12	07	CTU2	70	T4
	female	male	female	male	female	male	female	male	female	male
Regional environmental predictors										
Extended winter NAO index (Dec - Mar)	4-	-4.6	[-	-1.6	Ċ.	3.2	-2	-2.0	ŝ	3.1
NAO index (Jun – Sep)	-2.3	-2.3±0.5	-1.2	-1.2±0.3	1.65	1.65±0.2	-1.5	-1.5±0.4	1.3	1.3±0.4
Local environmental predictors (within 200 km)										
Chlorophyll $a$ concentration (CHLA; mg m <sup>-3</sup> )	0.6:	0.6±0.2	1.7	1.7±0.3	2.11	2.1±0.1	1.3	1.3±0.5	2.3:	2.3±0.3
Sea Surface Temperature (SST; ºC)	21.9	21.9±0.7	20.0	20.0±1.5	17.2	17.2±1.8	19.2	19.2±1.4	16.9	16.9±1.5
SST anomaly	1.8-	1.8±0.3	6.0	0.9±0.2	-1.1	-1.1±0.4	0.7	0.7±0.2	6.0-	-0.9±0.2
Foraging trip characteristics										
N tracks [N birds]	69 [10]	50 [9]	19 [5]	21 [6]	34 [4]	40 [5]	22 [5]	20 [4]	15 [3]	16 [4]
Maximum distance from colony (km)	823.2±43.1	587.5±54.4	624.2±67.1	342.6±67.1	194.4±32.1	179.1±44.0	542.9±87.3	209.1±66.9	98.1±22.1	134.3±22.2
Time spent flying trip <sup><math>-1</math></sup> day <sup><math>-1</math></sup> (h)	8.6±1.1	6.1±1.0	6.6±1.4	5.0±1.3	4.9±1.1	3.1±1.6	6.8±1.2	4.8±1.0	4.3±1.5	3.3±1.9
% of time spent in foraging areas	45.2±6.7	29.9±5.5	37.5±6.2	29.3±5.0	18.9±3.8	17.3±3.7	38.3±5.8	28.7±5.6	18.0±2.2	18.5±4.4
Habitat of foraging areas (within FR)										
Chlorophyll a concentration (CHLA; mg m <sup>-3</sup> )	0.5±0.3	$1.1\pm0.8$	0.9±0.4	1.4±0.3	1.4±0.5	1.7±0.3	0.7±0.5	$1.3\pm0.6$	1.6±0.7	$1.9\pm0.4$
Sea Surface Temperature (SST; ºC)	20.1±0.7	18.3±0.9	19.7±0.9	18.0±0.5	17.3±0.7	17.1±0.8	19.9±0.6	18.6±0.2	17.8±0.4	17.9±0.2
SST anomaly (ASST)	-0.7±0.1	1.4±0.6	-0.9±0.6	1.1±0.4	-2.1±0.4	-1.8±0.7	-0.8±0.4	1.3±0.5	-2.3±0.5	-1.6±0.9
Trophic ecology										
Plasma carbon signature (‰)	-20.5±0.5	-18.9±0.7	-19.1±0.6	-18.0±0.4	-18.4±0.6	-17.9±0.5	-19.3±0.4	-18.3±0.5	-18.4±0.2	-17.5±0.3
Plasma nitrogen signature (‰)	13.9±0.4	14.4±0.5	13.1±0.4	14.0±0.3	12.8±0.3	13.0±0.4	13.4±0.3	14.1±0.5	12.7±0.4	13.5±0.5
Plasma SEAb	1.8	1.1	1.3	0.8	0.8	0.5	1.2	0.7	0.7	0.6
Fitness parameter										
Adult's body condition index (BCI)	-1.2±0.4	-0.5±0.2	-0.9±0.5	-0.5±0.2	0.4±0.5	0.7±0.2	-0.8±0.2	-0.4±0.3	0.5±0.2	0.8±0.3

Table II. Generalized Linear Mixed Effect Models (GLMMs) testing the effect of the interaction between year (2011, 2012 and 2014) and sex (male and female) on regional and local environmental predictors in the colony surroundings (200 km around the breeding colony), foraging habitat and trip characteristics and spatial ecology and fitness parameters shown in Table 1. The individual was used as a random effect to avoid pseudo-replication issues. Significant results in **bold**. Effect was evaluated with Post-hoc multiple comparisons with Bonferroni correction.

Year Year	0		Year		Sex	-		Year*Sex	
Variables	GLMM	٩	Effect	GLMM	Р	Effect	GLMM	Ч	Effect
Regional environmental predictors									
Extended winter NAO index (December -	I	Ι	1	I	I	I	I	I	I
NAO index (Jun - Aug)	$F_{4,15} = 29.36$	< 0.001	2010,2011,2013 < 2012,2014	Ι	-	—	—	Ι	Ι
Local environmental predictors (within 60									
Chlorophyll a concentration (CHLA; mg m <sup>-3</sup> )	$F_{4,167} = 2.42$	0.11	Ι	Ι	Ι	Ι		Ι	Ι
Sea Surface Temperature (SST; ºC)	$F_{4,167} = 3.45$	0.01	2010,2011,2013 >2012,2014	Ι	-	—	—	Ι	Ι
Foraging trip characteristics									
N tracks [N birds]	Ι	Ι	1	Ι	Ι	Ι	I	Ι	I
Maximum distance from colony (km)	$F_{9,296} = 2.11$	0.03	2010,2011,2013 > 2012,2014	$F_{9,296} = 3.78$	0.001	females > males	$F_{9,296} = 2.09$	0.04	2010 females
Time spent flying trip <sup><math>-1</math></sup> day <sup><math>-1(h)</math></sup>	$F_{9,296} = 1.51$	0.15	Ι	$F_{9,296} = 1.22$	0.21	Ι		Ι	Ι
% of time spent in foraging areas	$F_{9,296} = 10.02$	< 0.001	2010,2011,2013 >2012,2014	$F_{9,296} = 2.00$	0.04	females > males	$F_{9,296} = 1.38$	0.19	I
Habitat of foraging areas (within FR)									
Chlorophyll a concentration (CHLA; mg m <sup><math>-3</math></sup> )	$F_{9,296} = 1.98$	0.04	2010 < all other years	I	Ι			Ι	I
Sea Surface Temperature (SST; <sup>2</sup> C)	$F_{9,296} = 3.24$	0.001	2010, 2011,2013 > 2012,2014	$F_{9,296} = 1.65$	0.11	Ι	$F_{9,296} = 1.37$	0.21	Ι
SST anomaly (ASST)	$F_{9,296} = 2.48$	0.01	2010, 2011,2013 > 2012,2014	$F_{9,296} = 3.23$	0.001	females < males	$F_{9,296} = 2.22$	0.02	10, 11,13 F <
Trophic ecology									
Plasma carbon signature (‰)	$F_{9,296} = 2.11$	0.03	2010,2011,2013 < 2012,2014	$F_{9,296} = 1.59$	0.13	females < males	$F_{9,296} = 1.68$	0.11	I
Plasma nitrogen signature (‰)	$F_{9,296} = 2.47$	0.01	2010,2011,2013 >2012,2014	$F_{9,296} = 3.32$	0.001	females < males	$F_{9,296} = 2.01$	0.04	10, 11,13 F <
Plasma SEAb	$F_{9,296} = 1.48$	0.17	Ι	$F_{9,296} = 1.92$	0.05	females > males	$F_{9,296} = 1.40$	0.19	
Fitness parameter									
Adult's body condition index (BCI)	$F_{9,296} = 2.48$	0.01	2010,2011,2013 < 2012,2014	$F_{9,296} = 3.25$	0.001	females < males	$F_{9,296} = 2.55$	0.01	2010 females



**Figure 3.** Home range (contour lines; 95% kernel UD) and foraging areas (filled areas; 50% kernel UD) of male (blue) and female (pink) Cory's shearwaters during the chick-rearing seasons of 2010-2014. Polygons a) Raw location data; b) kernel density based utilization distributions at 95% (dotted lines) and 50% (solid lines). Bass Rock is shown as a square and the approximate position of the tidal mixing front each year is shown as a solid black line in (b). Also shown at the top-right corner of each map, the value of extended winter (december-march) North Atlantic Oscillation (NAO) index according to Hurrel 1995 (https://climatedataguide.ucar.edu/ climatedata/hurrell-north-atlantic-oscillation-nao-index-station-based).

Kernel UD	Year	% Overlap between	BA	p
		sexes		
50%	2010	34.5	0.29	0.02
	2011	32.4	0.31	0.01
	2012	42.8	0.42	0.12
	2013	31.1	0.32	0.01
	2014	44.6	0.49	0.15
95%	2010	56.3	0.65	0.04
	2011	53.1	0.68	0.03
	2012	68.2	0.76	0.11
	2013	50.9	0.70	0.05
	2014	65.8	0.81	0.19

**Table III.** Estimated overlap (Bhattacharyya's Affinity, BA) between male and female Cory's shearwaters Kernel Utilisation Distributions (Kernel UD). *p* represents the proportion of randomised overlaps that were smaller than the observed overlap

Overall, our models showed a good predictable capacity, explaining > 22.4% and > 22.7% of the deviance in the FPT duration (proxy of foraging activity) of females and males, respectively (Table IV). The FPT duration in females increased with increasing BAT and BATG and with decreasing distance to land and SST (Fig. 4). Moreover, FPT duration was typically higher in experienced females and with lower SSTA, than in inexperienced females with higher SSTA. The FPT duration was also higher in recent years and in experienced females, than in earlier study years and inexperienced females. FPT duration increased in males, with decreasing BAT and BATG, SST and DLAN, while it increased with increasing CHLG. Also, FPT duration was also higher in recent years and in experienced males, than in earlier study years and inexperienced males (Table IV, Fig. 4).

(i.e. First Passage Time - FPT - duration; proxy of foraging activity) of female and male Cory's shearwaters showing the ranking on the candidate models based on the corrected Akaike Information Criteria (AICc). All evaluated models included individual identity as a random factor. Models are ordered by the AIC value. Presented are the habitat variables in the top-ranked models (AAICc < 2). ED - Explained deviance (%); BAT – Bathymetry (m); BATG –BAT gradient (%); SST - Sea Surface Temperature (°C); SSTG –SST gradient (%); CHL – Table IV. Parameter estimates (±SE) from Generalized Additive Mixed Models (GAMMs) fitted to the Area Restricted Search behaviour Chlorophyll a concentration (mgm<sup>-3</sup>); CHLG – CHL gradient; DLAN – Distance to land (m).

	FPT dura	<b>FPT duration in females</b>	nales			FPT du	FPT duration in males	nales	
Model structure	AICc	ΔΑΙΟς	AICc Wgt	Ð		AICc	ΔΑΙCc	AICc Wgt	ED
BAT * BATG + DLAN	243.8	0.01	0.79	42.1	BAT * BATG	162.3	0.07	0.64	39.2
SST	302.0	1.45	0.62	35.2	SST + DLAN	199.2	1.01	0.52	30.0
Experience * SSTA	526.4	1.57	0.53	28.9	CHLG	277.0	1.55	0.44	22.7
Experience * Year	507.2	1.34	0.47	22.4	Experience * Year	309.7	1.76	0.39	31.2
Constant	602.9	2.15	0.11	9.1	Constant	528.4	2.46	0.12	10.9
Fixed effects	β±SE	z	٩			β±SE	z	٩	
Intercept	1.35±0.07	19.45	<0.001		Intercept	-0.94±0.19	-18.84	<0.001	
BAT : BATG	4.23±0.22	15.23	<0.001		BAT : BATG	$-7.12\pm0.14$	23.12	<0.001	
DLAN	-1.23±0.09	3.15	0.10		SST	-4.14±0.23	-16.23	<0.001	
SST	-2.65±0.14	-6.24	0.01		DLAN	-2.36±0.11	-7.12	0.01	
Experienced : SSTA	-4.65±0.17	14.89	0.001		CHLG	5.24±0.21	18.23	<0.001	
Inexperienced : Year	6.52±0.42	20.14	<0.001		Inexperienced : Year	4.12±0.25	14.12	0.001	
Random intercept for Bird_ID (variance±SD)	0.10±0.02					$0.15\pm0.09$			

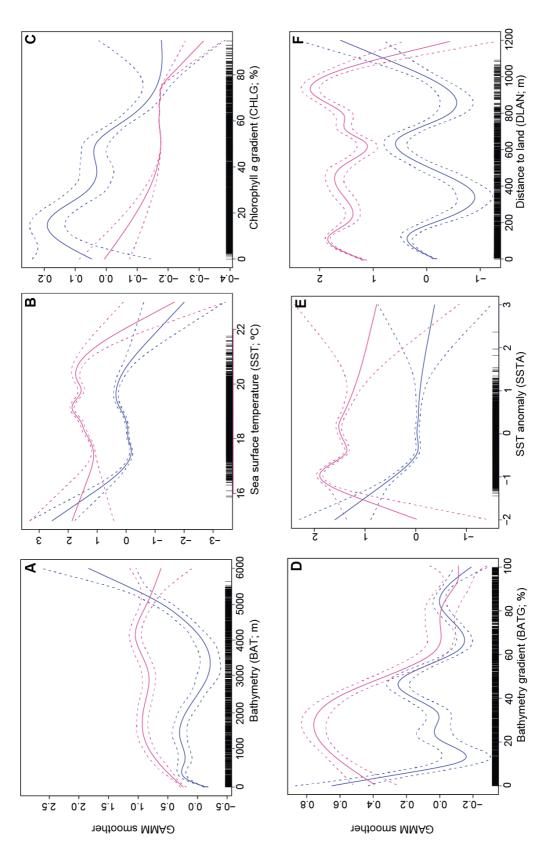


Figure 4. Habitat selection functions for (A) bathymetry, (B) sea surface temperature, (C) chlorophyll a gradient, (D) bathymetry gradient, (E) sea surface temperature anomaly and (F) distance to land. Plots show the predicted curve from the best models (solid lines) and 95% confidence intervals (dashed lines) for male (blue) and female (pink) Cory's shearwaters. GAMM – Generalized Additive Mixed Model

Chapter 4 - Discussion



#### 4.1 General discussion

Several studies report partial or complete inter-sexual spatial foraging segregation in seabird species, such as in black-browed albatrosses *Thalassarche melanophris* (Huin 2002), cape gannets *Morus capensis* (Grémillet et al. 2004), Hawaiian petrels *Pterodroma sandwichensis* (Wiley et al. 2012) or streaked shearwaters *Calonectris leucomelas* (Yamamoto et al. 2011). While seeking if inter-sexual segregation occurred in our study species, our results reveal that individual experience as well as sex differences can play a significant role in Cory's Shearwater's ecology and at-sea behaviour during the chick-provisioning season, specially taking into account the changing levels of productivity that occurred in the surroundings of the birds' colony throughout the time frame of our study (2010-2014). As described by former studies (e.g. Paiva et al. 2013a, 2013b; Haug et al. 2015) our results also link the negative NAO index values (Hurrel et al. 1995) and the subsequent decrease in productivity (proxied by a decrease in CHLA and increase in SST) in the Northeast Atlantic with alterations in the foraging behaviour of Cory's Shearwaters breeding in the continental shelf of Portugal.

In fact, there are a number of studies in relating sexual differences with foraging ecology, often with contradictory results. Overall, seabirds with pronounced sexual size dimorphism are often more associated with sexual differences in foraging behaviour and ecology (González-Solís et al. 2000, Phillips et al. 2004). Sex-specific differences in foraging behaviour are usually credited to the influence of body size on foraging efficiency and intra-specific competition but there are also studies showing no sexual differences in foraging ecology and behaviour (Navarro et al. 2009, Ramos et al. 2009). The study presented here shows the importance of examining a large range of environmental conditions, indispensable to detect sexual differences in

foraging ecology and behaviour, even if such differences are relatively small. However, even small differences may be ecologically relevant because both sexes will face strong competition when environmental conditions are poor.

According to our first prediction, our study suggests that inter-sexual differences in the foraging behaviour and distribution of Cory's shearwaters do exist. These differences are evident in years of greater stochasticity (specially during 2010, 2011 and 2013, when NAO index values were very low), when females travelled significantly further from their colony and spent more time in foraging areas when compared to male Cory's shearwaters (Table I and II, Fig. 3). Contrastingly during the breeding seasons of 2012 and 2014, no significant differences in foraging areas were observed, leading us to believe that productivity plays an important role in intersexual differences in the foraging behaviour of these birds.

On the other hand, and according to our second prediction, life history trait factors such as environmental stochasticity, affected both sexes in different ways. Females exploited more pelagic waters during poor oceanographic productivity while males remained closer to areas surrounding the colony. Interestingly, experience also seems to play an important role on the birds foraging behaviour, as our result show that inexperienced males exhibit higher values on foraging effort parameters (e.g. maximum distance to colony) when compared to more experienced ones. Inexperienced individuals presented a higher pelagic behaviour than experienced ones, with feeding strategy based on prey located on lower trophic levels. Experienced individuals' distribution was greatly concentrated around coastal areas, with few foraging areas and diet based on higher trophic level prey. These results could be explained by the fact that young Cory's shearwaters (non-breeders) spend most of the time at sea, as do many other species of seabirds (Warham 1996). Thus,

the opportunity is presented to learn and gather information on the conditions and foraging opportunities of different sites, allowing them to forage on different location of more experienced individuals when productivity is low. By analysing foraging distributions of King Penguins (Aptenodytes patagonicus), Péron (2012) emphasised the impact of increases on sea surface temperatures. In her study, increases in temperature acted as one of the main drivers of foraging distribution on the species, inducing birds to search for resources in higher latitudes. It is not unreasonable to extrapolate that a similar scenario occurred in Cory's shearwater, since sea surface temperature (SST) was considered one of the most influential environmental predictors affecting distribution of both male/female the spatial and experienced/inexperienced individuals.

Finally, results from the stable isotope analysis depicted significant differences on the foraging ecology of female and male individuals. Results from the Carbon isotope analysis indicates that males foraged closer to land during chick provisioning seasons, while females tended to forage in more pelagic areas. These results support the conclusions made based on tracking and activity patterns, and fall into accord with data from isotopic analyses reported for the breeding season by Haug (2015) and Missagia (2015).

#### 4.2 Environmental factors driving inter-sexual foraging segregation

Our study has considered the NAO as a surrogate of marine productivity. Studies by Osborn 2011; Paiva et al. 2013a, have unveiled details about the relationship between large scale atmospheric phenomena, driven by the NAO, and its effects on different levels of the food web. Negative values for 2010, 2011 and 2013 have coincided with significant increases in SST and reductions in CHLA,

contrasting to what happens in 2012 and 2014, when positive NAO where observed. Despite the fact that the at-sea patterns were generally similar between sexes, sexual segregation was observed in years of greater environmental stochasticity, when marine productivity was the lowest. Birds travelled greater distances from their colony as well as spent more time in foraging areas when compared to years of higher productivity. Therefore, previous studies finding no evidence of sexual segregation in foraging behaviour and foraging strategies of Cory's shearwater (Ramos et al. 2009, Navarro et al. 2009) are partly explained by the fact that they were conducted solely during the incubation period, and presumably during years of relatively good environmental conditions. In fact, Ramos et al. (2009) suggested that subtler differences between the two sexes might exist, for instance in diving behaviour, or be detected in resource partitioning such as differences in the size of prey consumed between both sexes. While we did not examine such factors in this study, we were able to show significant differences between males and females in foraging distribution and oceanographic features within the birds' foraging areas, as well as in several aspects of trophic ecology. Foraging trip characteristics, habitat of foraging areas, trophic ecology (measured by stable isotope signatures) and body condition of females during years of poor environmental conditions were significantly affected, and thus differed from those of males (also from females during good years). Therefore, our study suggests that sexual differences in foraging ecology for the Cory's shearwater are likely to be relevant during poor environmental conditions. Our results make sense in the light of the competitive exclusion by the dominant sex, i.e. males over females (Phillips et al. 2004), which will occur mostly when environmental conditions are poor and resources are scarce. Furthermore, previous studies regarding such effects were conducted merely during a single breeding

season, and thus failed to detect such important influence of environmental conditions on sexual foraging segregation.

Sex-specific niche divergence and habitat segregation can arise from a difference between sexes in parental roles (Thaxter et al. 2009) but the roles of male and female Cory's Shearwater do not appear to differ during chick-rearing (Navarro et al. 2009). However, males and females could forage in different areas in order to ensure that their chicks receive the optimum blend of prey species. Sex-specific differences were observed by analysing the first passage time (FPT; a proxy of foraging effort), where experienced females appear to spend less time searching for prey comparatively with inexperienced female. The foraging ecology of a marine predator is highly dependent on the abundance and distribution of prey (Bell 1991), and their dispersion is associated to large-scale ocean productivity (Hyrenbach et al. 2002). Thus the differences presented in foraging behaviour may be given by the contrasting productivity in the proximity of the island of Berlenga. The comparison of the two NAO values (2010; -4.64 and 2011; -1.6) suggests a large difference in oceanographic conditions (Osborn 2011), and therefore, may be a threshold in the surroundings of BER when the structure and functioning of marine ecosystems is severely affected (Walther et al. 2002) to force birds to leave their habitually productive grounds in search of higher prev availability.

# 4.3Differential effects of the foraging choices on the trophic ecology of both sexes

Overall, the carbon isotopic signatures suggest that males seem to feed on prey inhabiting coastal environments (i.e. higher carbon signature) when compared to females, which exhibited a more exploratory and pelagic-oriented foraging pattern

(Quillfeldt et al. 2005). The option to forage over more pelagic environments, where prey availability is naturally more unpredictable (Weimerskirch 2007), might have impacted the body condition of females during our study period. Females seem to have been preying on low trophic level prey when compared to males, because they presented a lower nitrogen signature mostly during 2010, 2011 and 2013. There might be at least two reasons for this, 1) females were more explorative in 2010, 2011 and 2013 (i.e. years of poor environmental conditions, thus probably with lower food availability) preving on low trophic level prev, such as cephalopod or less nitrogen rich small pelagic fish species (e.g. Scomber sp; Paiva et al. 2010c), or 2) in years of food scarcity birds tend to attend more to fishery discards (Bicknell et al. 2013) and when doing so, males might gain access to higher trophic level prey in competition with females (Navarro et al. 2010). Although both hypotheses can be true, only the collection of more tracking and blood data along with vessel monitoring system data during subsequent years will disentangle the major driver of this pattern between females and males. Nevertheless, both groups were isotopically segregated even in years where both sexes were foraging on similar regions (i.e. a higher foraging area overlap in 2012 and 2014 than on the other study years), which certainly results from individuals feeding on isotopically different prey (Votier et al. 2011)

#### 4.4 Conservation considerations

Much has been discussed concerning the impact of climate change on the distribution of seabirds. The general agreement points towards the prejudicial effects and fluctuations of highly influential environmental predictors, like sea surface temperature, dissolved oxygen and productivity rates (Schreiber and Burger, 2001,

Irons et al., 2008). In fact, in years of food scarcity birds tend to attend more to fishery discards (Bicknell et al. 2013) which arises great concerns, given the danger that these behaviours represent to the birds (i.e. mortality through bycatch events; Barcelona et al. 2010). It is expected that changes in the environment should cause an increase on the global spatial distribution of Cory's Shearwaters, with experienced and inexperienced birds foraging in areas that until now have been ignored. Temperature increase can act as one of the main drivers of foraging distribution on the species, maybe inducing birds to search for resources in increasingly offshore areas and higher latitudes. Although previous studies have shown that Cory's Shearwater present a remarkable foraging plasticity, and may be among the species of seabirds better adapted to endure climatic variations (Dias et al. 2010; Paiva et al. 2010a), some concerns arise with these shifts in environment conditions. For instance, we can also speculate that experienced birds would be more affected by shifts in distribution than inexperienced ones, since these birds already engage in migratory events that takes them to more pelagic areas (Missagia et al. 2015).


#### 4.5 Conclusion

This study documented a clear spatial segregation of female *versus* male Cory's Shearwaters as well as inexperienced *versus* experienced breeders, which increased during the last couple of years. Males relied heavily on static variables like the bathymetry of the area, while females were much more explorative, having a different combination and weighting of important variables (i.e. productivity proxies). Females undertook much larger foraging journeys than males, in years of greater stochasticity, similar to those during the pre-laying period. This study also adds to

previous studies (e.g. Ramos et al. 2009; Navarro et al. 2009), proving that by analysing multiple year breeding seasons, sexual segregation in foraging behaviour and foraging strategies in Cory's Shearwater can be observed and thus, subtler differences between both sexes may be especially important in years of poor environmental conditions.

Our results also allow us to conclude that experience plays an important role determining the occurrence of spatial segregation in the species, showing it as a trait that should not be considered by itself, but added to a much bigger group of influencing factors. Climate stochasticity might have a significant influence on the spatial distribution of the species, exercising greater influence on male and experienced individuals (i.e. the group showing a more static distribution). Nevertheless, the true effects of such large-scale events cannot be encompassed on such a short-term study, making the continuity of monitoring the foraging ecology of this species crucial to understand the impact of climate change on this and other marine taxa.

### References



- Aarts G., MacKenzie M., McConnell B., Fedak M., Matthiopoulos J. (2008). Estimating space-use and habitat preference from wildlife telemetry data. Ecography 31:140-160
- Ainley D.G., and Boekelheide R.J. (1990). Seabirds of the Farallon Islands: Ecology, dynamics, and structure of an upwelling-system community. Stanford University Press. Palo Alto, USA. 450 p.
- Ainley D.G., Spear L.B., Tynan C.T., Barth J.A., Pierce S.D., Ford R.G., Cowles T.J. (2005). Physical and biological variables affecting seabird distributions during the upwelling season of the northern California Current. Deep Sea Research Part II: Topical Studies in Oceanography 52:123-143
- Amado A. (2007). Plano de Ordenamento da Reserva Natural das Berlengas -Relatório para Discussão Pública. Instituto da Conservação da Natureza e da Biodiversidade.
- Bakun A. (1990). Global climate change and intensification of coastal ocean upwelling. Science 247: 198-201.
- Ballance L.T., Pitman R.L., Fiedler P. (2006). Oceanographic influences on seabirds and cetaceans of the eastern tropical Pacific: A review. Progress In Oceanography 69:360-390
- Barcelona S.G., Urbina J.M.O., Serna J.M., Alot E., Macías D. (2010). Seabirds bycatch in Spanish Mediterranean large pelagic longline fisheries, 2000–2008 Aquat. Living Resour., Volume 23, 2010, pp. 363–371
- Barron D.G., Brawn J.D., Weatherhead P.J. (2010). Meta-analysis of transmitter effects on avian behaviour and ecology. Methods in Ecology and Evolution 1:180-187
- Barton E.D. (2001). Canary and Portugal Currents. In: Steele, J., Turekian, K., Thorpe, S. (Eds.), Encyclopedia of Ocean Sciences 1: 380-389. Academic Press.
- Bates D., Maechler M., Bolker B. & Walker S. (2014). Ime4: Linear mixed-effects models using Eigen and S4. R package version 1.1-5. http://CRAN.R-project.org/package=Ime4.
- Baum J.K. et al. (2003). Collapse and conservation of shark populations in the northwest Atlantic. Science 299, 389–392
- Bearhop S., Adams C. E., Waldrn S., Fuller R. a., and Macleod H. (2004). Determining trophic niche width:a novel approach using stable isotope analysis. Journal of Animal Ecology 73:1007–1012

- Bearhop S., Phillips R.A., McGill R., Cherel Y., Dawson D.A., Croxall J.P. (2006). Stable isotopes indicate sex-specific and long-term individual foraging specialisation in diving seabirds. Mar Ecol Prog Ser 311: 157–164
- Becker G.A., Fiúza A.F.G., James I.D. (1983). Water mass analysis in the German bight during Marsen, phase I. Journal of geophysical research 88:9865-9870
- Bell W.J. (1991). Searching Behaviour The Behavioural Ecology of Finding Resources. Chapman and Hall, London. Bering Sea – a review. ICES Journal of Marine Science 54:600-607
- Bhattacharyya A. (1943). On a measure of divergence between two statistical populations defined by their probability distributions. Bull Calcutta Math Soc 35:99–109
- Bicknell A., Oro D., Camphuysen K. & Votier S.C. (2013). Potential consequences of discard reform for seabird communities. J. of Applied Ecology, 50, 649–658.
- Blem C.R. (1980). The energetics of migration. In: Gauthreaux SA Jr., editor. Animal migration, orientation, and navigation. Academic Press, New York, N.Y. pp. 175–224.
- Block B.A., Jonsen I.D., Jorgensen S.J., et al. (2011). Tracking apex marine predator movements in a dynamic ocean. Nature 000: 1-5.
- Boersma P.D., and Parrish J.K. (1998). Flexible Growth Rates in Fork-Tailed Storm-Petrels: A Response to Environmental Variability. American Ornithologist's Union 115:66-75
- Bond A. L., and Jones I. L. (2009). A pratical introduction to stable-isotope analysis for seabird biologists: Approaches, cautions and caveats. Marine ornithology 37:183–188.
- Bost C.A., Cotté C., Bailleul F., Cherel Y., Charrassin J.B., Guinet C., Ainley D.G., Weimerskirch H. (2009). The importance of oceanographic fronts to marine birds and mammals of the southern oceans. J. of Marine Systems 78:363-376
- Bost C.A., Thiebot J.B., Pinaud D., Cherel Y., Trathan P.N. (2009). Where do penguins go during the inter-breeding period? Using geolocation to track the winter dispersion of the macaroni penguin. Biol Lett 5:473–476
- Bowen W.D., Beck C.A., Iverson S.J., Austin D., McMillan J.I. (2006). Linking predator foraging and diet with variability in continental shelf ecosystems: grey seals of eastern Canada. In: Boyd, I.L., Wanless, S., Camphuysen, C.J. (Eds.), Top Predators in Marine Ecosystems: Their Role in Monitoring and Management. Cambridge University Press, Cambridge, pp. 63–81.

- Breed G.A., Bowen W.D., McMillan J.I., Leonard M.L. (2006). Sexual segregation of seasonal foraging habitats in a non-migratory marine mammal. Proc R Soc Lond B Biol Sci 273:2319–2326
- Bried J., Pontier D. and Jouventin P. (2003). Mate fidelity in monogamous birds: a re- examination of the Procellariiformes. Animal Behaviour 65: 235-246.
- Briggs K.T., Tyler W.B., Lewis D.B., Carlson D.R. (1987). Bird Communities at sea off California: 1975 to 1983. Studies in Avian Biology 11:1-74
- Brown C.R., Brown M.B. (2001). Avian coloniality. Curr Ornithol 16:1–82
- Brown M.E. (1996). Assessing body condition in birds. Curr Ornithol 13:67–135
- Bunce A., Ward S.J., Norman F.I. (2005). Are age-related variations in breeding performance greatest when food availability is limited? Journal of Zoology 266:163-169
- Burger A.E., and Shaffer S.A. (2008). Application of Tracking and Data-Logging Technology in Research and Conservation of Seabirds. Auk 125:253–264
- Calenge C. (2006). The package "adehabitat" for the R software: a tool for the analysis of space and habitat by animals. Ecol. Modell. 197: 516–519.
- Camphuysen K.C.J. and Van Deer Meer J. (2001). Pelagic distribution, moult and (sub-specific status of Cory's Shearwaters *Calonectris diomedea borealis* wintering off Southern Africa. Marine Ornithology 29: 89-96.
- Catry P., Phillips R. A., and Croxall J. P. (2005). Sexual segregation in birds: patterns, processes and implications for conservation, p. 351–380. *In* K. E. Ruckstuhl and P. Neuhaus [eds.], Sexual segregation in vertebrates: ecology of the two sexes. Cambridge University Press, Cambridge, UK.
- Ceia F.R., Phillips R.A., Ramos J.A., Cherel Y., Vieira R.P., Richard P., Xavier J.C. (2012). Short- and long-term consistency in the foraging niche of wandering albatrosses. Mar Biol 159:1581–1591
- Chen et al., (2004). Y.L.L. Chen, H.Y. Chen, G.C. Gong, Y.H. Lin, S. Jan, M. Takahashi Phytoplankton production during a summer coastal upwelling in the East China Sea Cont. Shelf Res., 24 (2004), pp. 1321–1338
- Cherel Y., Hobson K. A., Guinet C., and Vanpe C. (2007). Stable isotopes document seasonal changes in trophic niches and winter foraging individual specialization in diving predators from the Southern Ocean. The Journal of animal ecology 76:826–36.

- Cherel Y., Hobson K.A., & Weimerskirch H. (2000). Using stable-isotope analysis of feathers to distinguish moulting and breeding origins of seabirds. Oecologia, 122, 155 162.
- Cherel Y., Hobson K.A., Hassani S. (2005). Isotopic Discrimination between Food and Blood and Feathers of Captive Penguins: Implications for Dietary Studies in the Wild. Physiological and Biochemical Zoology 78:106–115.
- Cherel Y., Hobson K.A., Weimerskirch H. (2005). Using stable isotopes to study resource acquisition and allocation in procellariform sea- birds. Oecologia 145:533–540
- Cherel Y., Phillips, R.A., Hobson, K.A. & McGill, R. (2006). Stable isotope evidence of diverse species-specific and individual wintering strategies in seabirds. Biology Letters, 2, 301–303.
- Cleasby I., Wakefield E., Bodey T., Davies R., Patrick S., Newton J., Hamer K. (2015). Sexual segregation in a wide-ranging marine predator is a consequence of habitat selection. Marine Ecology Progress Series, 518, 1–12
- Core Team (2014). R: a language and environment for statistical computing. R Foundation for Statistical Com- puting, Vienna. www.R-project.org/
- Crawford R.J.M., (2007). Food, fishing and seabirds in the Benguela upwelling system. Journal of Ornithology 148: 253-260
- Dalerum F., & Angerbjörn A. (2005). Resolving temporal variation in vertebrate diets using naturally occurring stable isotopes.Oecologia, 144, 647–658.
- Danchin E., Wagner R.H. (1997). The evolution of coloniality: the emergence of new perspectives. Trends Ecol Evol 12:342–347
- Daunt F, Peters G., Scott B., Grémillet D. and Wanless S. (2003). Rapid-response recorders reveal interplay between marine physics and seabird behaviour. Mar Ecol Prog Ser 255: 283-288
- Davis S.E., Nager R.G., and Furness R.W. (2005). Food availability affects adult survival as well as breeding success of parasitic jaegers. Ecology 86: 1047–1056.
- Dell'ariccia G., Dell'omo G., Massa B., & Bonadonna F. (2010). First GPS-tracking of Cory's shearwater in the Mediterranean Sea. Italian Journal of Zoology, 77(3), 339–346
- Dias M.P., Granadeiro J.P., Phillips R.A., Alonso H., and Catry P. (2010). Breaking the routine: individual Cory's shearwaters shift winter destinations between hemispheres and across ocean basins. Proc. R. Soc. B. Published online

- Egevang C., Stenhouse I.J., Phillips R.A., Petersen A., Fox J.W., Silk J.R.D. (2010). Tracking of Arctic terns *Sterna paradisaea* reveals longest animal migration. Proc Natl Acad Sci USA 107:2078–2081
- Elliott K.H., Gaston A.J., Crump D. (2010). Sex-specific behavior by a monomorphic seabird represents risk partitioning. Behav Ecol 21: 1024–1032
- Estes J.A. et al. (2006). Whales, Whaling and Ocean Ecosystems, University of California Press
- Fauchald P. (1999). Foraging in a hierarchical patch system. Am. Nat. 153: 603– 613
- Fauchald P., Tverraa T. (2003). Using First-Passage time in the analysis of Area-Restricted Search and habitat selection. Ecology 84:282-28
- Fieberg J., Kochanny C.O. (2005). Quantifying home-range overlap: the importance of the utilization distribution. J Wildl Manag 69:1346–1359
- Forero M.G., and Hobson K.A. (2003). Using stable isotopes of nitrogen and carbon to study seabird ecology: applications in the Mediterranean seabird community. Scientia Marina 67:23–32.
- Forman R.T.T., Godron M. (1986). Landscape Ecology. New York: John Wiley & Sons, Inc.
- Forslund P., Pärt T. (1995). Age and Reproduction in Birds Hypotheses and Tests. Trends in Ecology & Evolution 10:374–378
- Froy H., Lewis S., Catry P., et al (2015). Age-Related Variation in Foraging Behaviour in the Wandering Albatross at South Georgia: No Evidence for Senescence. PLoS ONE.
- Furness R.W., and Camphuysen K.C.J. (1997). Seabirds as monitors of the marine environment:726–737.
- Garthe S., Markones N., Hüppop O., Adler S. (2009). Effects of hydrographic and meteorological factors on seasonal seabird abundance in the southern North Sea. Marine Ecology Progress Series 391:243-255
- Garthe S., Montevecchi W.A., and Davoren G.K. (2007). Flight destinations and foraging behaviour of northern gannets (*Sula bassana*) preying on a small forage fish in a low-arctic ecosystem. Deep Sea Res Part II 54: 311-320

- Gómez-Díaz E., González-Solís J., and Peinado M.A. (2009). Population structure in a highly pelagic seabird, the Cory's shearwater *Calonectris diomedea*: An examination of genetics, morphology and ecology. Mar. Ecol. Prog. Ser. 382:197–209.
- González-Solís J., Croxall J. P., and Wood A. G. (2000). Sexual dimorphism and sexual segregation in foraging strategies of Northern Giant Petrels, *Macronectes halli*, during incubation. Oikos 90:390–398.
- González-Solís J., Croxall J.P., Oro D., Ruiz X. (2007). Trans-equatorial migration and mixing in the wintering areas of a pelagic seabird. Front. Ecol. Environ. 5 (6): 297–301.
- Graham B.S., Koch P.L., Newsome S.D., McMahn K.W., Aurioles D. (2010). Using Isoscapes to Trace the Movements and Foraging Behavior of Top Predatos in Oceanic Ecosystems. Isoscapes: Understanding movement, pattern, and process on earth through isotope mapping, 1–487.
- Granadeiro J.P. (1993). Variation in measurements of Cory's Shearwater between populations and sexing by discriminant analysis. Ringing & Migration 14:103–112.
- Granadeiro J.P., Monteiro L.R., Furness R.W., (1998). Diet and feeding ecology of Cory's shearwater *Calonectris diomedea* in the Azores, north-east Atlantic. Marine Ecology Progress Series 166, 267-276.
- Granadeiro J.P., Nunes M., Silva M.C., and Furness R.W. (1998). Flexible foraging strategy of Cory's shearwater, *Calonectris diomedea*, during the chick-rearing period. Animal Behaviour 56: 1169–1176.
- Grecian W.J., Witt M.J., Attrill M.J., Bearhop S., Godley B.J., Grémillet D., Hamer K.C., Votier S.C. (2012). A novel projection technique to identify important atsea areas for seabird conservation: An example using Northern gannets breeding in the North East Atlantic. Biological Conservation
- Green J.A., Boyd I.L., Woakes A.J., Warren N.L., Butler P.J. (2009). Evaluating the prudence of parents: daily energy expenditure throughout the annual cycle of a free-ranging bird, the macaroni penguin *Eudyptes chrysolophus*. J Avian Biol 40:529–538
- Grémillet D., Omo G.D., Ryan P.G., Peters G., Ropert-Coudert Y. and Weeks S.J. (2004). Offshore diplomacy, or how seabirds mitigate intra-specific competition: a case study based on GPS tracking of Cape Gannets from neighbouring colonies. Mar Ecol Prog Ser 268: 265-279

- Grémillet D., Storch S. and Peters G. (2000). Determining food requirements in marine top predators: a comparison of three independent techniques in Great Cormorants, *Phalacrocorax carbo carbo*. Can J Zool 78: 1567-1579
- Gutowsky S.E., Tremblay Y., Kappes M.A., et al. (2014). Divergent post-breeding distribution and habitat associations of fledgling and adult Black-footed Albatrosses *Phoebastria nigripes* in the North Pacific. Ibis 156:60–72
- Hamer K.C., Humphreys E.M., Garthe S., Hennicke J., Peters G., Grémillet D., Phillips R.A., Harris M.P. and Wanless S. (2007). Annual variation in diets, feeding locations and foraging behaviour of gannets in the North Sea: flexibility, consistency and constraint. Mar Ecol Prog Ser 338: 295-305
- Hastie T. & Tibshirani R. (1990). Generalized Additive Models. Chapman & Hall/CRC, London, UK.
- Haug F.D., Paiva V.H., Werner A.C. & Ramos J.A. (2015). Foraging by experienced and inexperienced Cory's shearwater along a 3-year period of ameliorating foraging conditions. Marine Biology, 649–660
- Haury L.R., McGowan J.A., Wiebe P.H. (1978). Patterns and processes in the time– space scales of plankton distributions. In: Steele JH (ed) Spatial pattern in plankton communities. Plenum Press, New York, p 277-227
- Heithaus M.R., Frid A., Wirsing A.J., and Worm B. (2008). Predicting ecological consequences of marine top predator declines. Trends in Ecology and Evolution 23 (4): 202-210.
- Hindell M.A., Slip D.J., Burton H.R. (1991). The diving behaviour of adult male and female southern elephant seals, *Mirounga leonina* (Pinnipedia: *Phocidae*). Aust. J. Zool. 39, 595–619.
- Hobson K.A. (2005). Using stable isotopes to trace long-distance dispersal in birds and other taxa. Diversity and Distributions 11:157–164.
- Huin N. (2002). Foraging distribution of the black-browed albatross, *Thalassarche melanophris*, breeding in the Falkland Islands. Aquat Conserv: Mar Freshw Ecosyst 12: 89–99
- Hulbert I.A.R., and French J. (2001). The accuracy of GPS for wildlife telemetry and habitat mapping. J Appl Ecol 38: 869-878
- Hünerbein K., Hamann H.J., Ruter E. and Wiltschko W. (2000). A GPS-based system for recording the flight path of birds. Naturwissenschaften 87: 278-279

- Hunt G.L., and Schneider D.C. (1987). Scale-dependent processes in the physical and biological environment of marine birds. In: Croxall, J.P. Seabirds feeding biology and role in marine ecosystems. 408 p.
- Hunt G.L., Russell R.W., Coyle K.O., Weingartner T. (1998). Comparative foraging ecology of planktivorous auklets in relation to ocean physics and prey availability. Marine Ecology Progress Series 167:241-259
- Hunt Jr. G.L. (1997). Physics, zooplankton, and the distribution of least auklets in the Hurrell J.W. (1995). Decadal trends in the North Atlantic Oscillation: regional temperatures and precipitation. Science 269:676–679
- Hurrell J.W., Kushnir Y., Ottersen G., Visbeck M. (2003). An overview of the North Atlantic Oscillation. In: Hurrell JW, Kushnir Y, Ottersen G, Visbeck M (eds) The North Atlantic Oscillation. American Geophysical Union, Washington, DC, p 1−35
- Huyvaert K.P., Anderson D.J. (2004). Limited dispersal by Nazca boobies *Sula granti*. Journal of Avian Biology 1:46-53
- Hyrenbach K.D., Fernández P., & Anderson D.J. (2002). Oceanographic habitats of two sympatric North Pacific albatrosses during the breeding season. Marine Ecology Progress Series, 233, 283–301
- Inger R., Bearhop S. (2008). Applications of stable isotope analyses to avian ecology. Ibis 150:447–461
- Irons D., Anker-Nilssen T., Gaston A.J., Byrd G.V. and others (2008). Fluctuations in circumpolar seabird populations linked to climate oscillations. Glob Change Biol 14: 1455–1463
- Jackson A.L., Inger R., Parnell A.C. and Bearhop S. (2011). Comparing isotopic niche widths among and within communities: SIBER Stable Isotope Bayesian Ellipses in R. Journal of Animal Ecology 80: 595-602.
- Johnson D.H. (1980). The comparison of usage and availability measurements for evaluating resource preference. Ecology 61:65-71
- Jones H.P., Tershy B.R., Zavaleta E.S., Croll D.A., Keitt B.S., Finkelstein M.E., Howald G.R., (2008). Severity of the effects of invasive rats on seabirds: A global review. Conservation Biology 22, 16-26.
- Jones M.G.W., & Ryan P.G. (2014). Effects of pre-laying attendance and body condition on long-term reproductive success in Wandering Albatrosses. Emu, 114, 137–145.

- Jouanin C., Roux F., Mougin J. L., and Stahl J. C. (2001). Prelaying exodus of Cory's Shearwaters (Calonectris *diomedes borealis*) on Selvagem Grande. J. fur Ornithol. 142:212–217.
- Jouventin P., Weimerskirch H. (1990). Satellite tracking of Wandering albatrosses. Nature 343:746–748.
- Kato A., Ropert-Coudert Y., Chiaradia A. (2008). Regulation of trip duration by an inshore forager, the little penguin (*Eudyptula minor*), during incubation. Auk 125, 588–593.
- Kelly J.F., Ruegg K.C., Smith T.B. (2005). Combining isotopic and genetic markers to identify breeding origins of migrant birds. Ecol Appl 15: 1487–1494
- Kidawa D., Jakubas D., Wojczulanis-Jakubas K., Iliszko L., Stempniewicz L. (2011). The effects of loggers on the foraging effort and chick-rearing ability of parent little auks. Polar Biology:1-9
- Klomp N.I., Furness R.W. (1992). Non-breeders as a buffer against environmental stress: declines in numbers of Great skuas on Foula, Shetland, and prediction of future recruitment. Journal of Applied Ecology 29:341-348
- Kuznetsova A., Bruun B.P., and Haubo B.C.R. (2014). ImerTest: Tests for random and fixed effects for linear mixed effect models (Imer objects of Ime4 package). R package version 2.0-6. http://CRAN.Rproject.org/package=ImerTest.
- Le Vaillant M., Le Bohec C., Prud'Homme O., et al. (2013). How age and sex drive the foraging behaviour in the king penguin. Mar Biol 160:1147–1156
- Lecoq M., Catry P., Granadeiro J.P. (2011). Population trends of Cory's shearwaters *Calonectris diomedea borealis* breeding at Berlengas Islands, Portugal. Airo 20:36–41
- Lecoq M., Geraldes P., and Andrade J. (2011). First complete census of Cory's Shearwaters *Calonectris diomedea borealis* breeding at Berlengas Islands (Portugal), including the small islets of the archipelago. Airo 21:31–34.
- Levin S.A., Lubchenco J. (2008). Resilence, robustness, and marine ecosystembased management. BioScience. 58: 27–32.
- Lewis S., Benvenuti S., Dall'Antonia L., Griffiths R.G. and others. (2002). Sexspecific foraging behaviour in a mono - morphic seabird. Proc R Soc Lond B Biol Sci 269: 1687–1693

- Louzão M., Hyrenbach K.D., Arcos J.M., Abelló P., Sola L.G. and Oro D. (2006). Oceanographic habitat of an endangered mediterranean procellariiform: implications for marine protected areas. Ecological Applications 16 (5): 1683-1695.
- Magalhães M.C., Santos R.S. and Hamer K.C. (2008). Dual-foraging of Cory's Shearwaters in the Azores: feeding locations, behaviour at sea and implications for food provisioning of chicks. Marine Ecol. Prog. Ser. 359: 283-293
- Malik A., Fernandes C.E.G., Gonsalves M.J.B.D., Subina N.S., Mamatha S.S., Krishna K., LokaBharathi P.A. (2015). Interactions between trophic levels in upwelling and non-upwelling regions during summer monsoon. Journal of Sea Research, 95, 56–69
- Mann K., Lazier J. (2006). Dynamics of marine ecosystems: biological-physical interactions in the oceans. Wiley- Blackwell, Oxford
- Missagia R., Ramos J.A., Louzão M., Delord K., Weimerskirch H., Paiva V.H. (2015). Year-round distribution suggests spatial segregation of Cory's shearwaters, based on individual experience. Marine Biology. In press.
- Montevecchi W.A., Benvenuti S., Garthe S., Davoren G.K., Fifield D., (2009). Flexible foraging tactics by a large opportunistic seabird preying on forageand large pelagic fishes. Mar. Ecol. Prog. Ser. 385, 295–306.
- Moore F.R., Gauthreaux S.A.Jr., Kerlinger P., Simons T.R. (1995). Habitat requirements during migration: Important link in conservation. In Martin TE, Finch DM, editors. Ecology and Management of Neotropical Migratory Birds: A Synthesis and Review of Critical Issues. New York: Oxford University Press Inc. 121–143 pp.
- Morato T., Varkey D., Damaso C., Machete M., Santos M., Prieto R., Pitcher T.J., Santos R.S. (2008b). Evidence of a seamount effect on aggregating visitors. Marine Ecology Progress Series 357:23-32
- Myers R.A. and Worm B. (2003). Rapid worldwide depletion of predatory fish communities. Nature 423: 280-283.
- Myers R.A. et al. (2007). Cascading effects of the loss of apex predatory sharks from a coastal ocean. Science 315, 1846–1850
- Navarro J., and González-Solís J. (2009). Environmental determinants of foraging strategies in Cory's Shearwaters *Calonectris diomedea*. Marine Ecol. Prog. Ser. 378: 259-267

- Navarro J., González-Solís J., G V., (2007). Nutritional and feeding ecology in Cory's shearwater Calonectris *diomedea* during breeding. Marine Ecology Progress Series 351, 261-271.
- Navarro J., Kaliontzopoulou A., and González-Solís J. (2009). Sexual dimorphism in bill morphology and feeding ecology in Cory's Shearwater (*Calonectris diomedea*). Zoology 112:128–138.
- Navarro J., Oro D., Bertolero A., Genovart M., Delgado A., & Forero M.G. (2010). Age and sexual differences in the exploitation of two anthropogenic food resources for an opportunistic seabird. Biol, M.
- Nevitt G.A. (1999). Olfactory foraging in Antarctic seabirds: a species-specific attraction to krill odors. Marine Ecology Progress Series 177:235-241
- Nevitt G.A., Veit R.R., Kareiva P. (2002). Dimethyl sulphide as a foraging cue for Antarctic procellariiform seabirds. Nature 376:680-682
- Nevoux M., Weimerskirch H., Barbraud C. (2007). Environmental variation and experience related differences in the demography of the long-lived black-browed albatross. Journal of Animal Ecology 76:159–167
- Osborn T.J. (2011). An historical and climatological note on snowfalls associated with cold pools in southern Britain. Weather 66:19–21
- Page B., McKenzie J., Goldsworthy S.D. (2005). Inter-sexual differences in New Zealand fur seal diving behaviour. Mar Ecol Prog Ser 304: 249–264
- Paiva V.H. (2009). Foraging tactics, activity at sea and sea area usage by Cory's Shearwaters (*Calonectris diomedea borealis*) in the North Atlantic. University of Coimbra.
- Paiva V.H., Geraldes P., Marques V., Rodriguez R., Garthe S., and Ramos J.A. (2013a). Effects of environmental variability on different trophic levels of the
- Paiva V.H., Geraldes P., Ramírez I., Meirinho A., Garthe S. and Ramos J.A. (2010b). Oceanographic characteristics of areas used by Cory's shearwaters during short and long foraging trips in the North Atlantic. Marine Biology 157: 1385-1399
- Paiva V.H., Geraldes P., Ramírez I., Meirinho A., Garthe S., and Ramos, J.A. (2010a). Foraging plasticity in a pelagic seabird species along a marine productivity gradient. Marine Ecol. Prog. Ser. 398: 259–274.
- Paiva V.H., Geraldes P., Ramirez I., Werner A. C., Garthe S., and Ramos J.A. (2013b). Overcoming difficult times: The behavioural resilience of a marine

predator when facing environmental stochasticity. Mar. Ecol. Prog. Ser. 486:277–288.

- Paiva V.H., Xavier J., Geraldes P., Ramirez I., Garthe S. and Ramos J.A. (2010c). Foraging ecology of Cory's shearwaters in different oceanic environments of the North Atlantic. Marine Ecol. Prog. Ser. 410:257–268.
- Parnell A.C., Inger R., Bearhop S. and Jackson A.L. (2010). Source Partitioning Using Stable Isotopes: Coping with Too Much Variation. PLoS ONE 5 (3): 1-5.
- Pauly D., et al. (1998). Fishing down marine food webs. Science 279, 860–863
- Péron C., Delord K., Phillips R.A., Charbonnier Y., Marteau C., Louzão M., & Weimerskirch H. (2010). Seasonal variation in oceanographic habitat and behaviour of white-chinned petrels *Procellaria aequinoctialis* from Kerguelen Island. Marine Ecology Progress Series, 416, 267–284
- Péron C., Weimerskirch H., & Bost C.A. (2012). Projected poleward shift of king penguins' (*Aptenodytes patagonicus*) foraging range at the Crozet Islands, southern Indian Ocean. Proceedings of the Royal Society B: Biological Sciences, 279(1738), 2515–2523.
- Phillips R.A., Bearhop S., McGill R.A.R., Dawson D.A. (2009). Stable isotopes reveal individual variation in migration strategies and habitat preferences in a suite of seabirds during the nonbreeding period. Oecologia 160:795–806
- Phillips R.A., McGill R.A.R., Dawson D.A., Bearhop S. (2011). Sexual segregation in distribution, diet and trophic level of seabirds: insights from stable isotope analysis. Mar Biol 158: 2199–2208
- Phillips R.A., Silk J.R.D., Phalan B., Catry P., Croxall J.P. (2004). Seasonal sexual segregation in two *Thalassarche* albatross species: competitive exclusion, reproductive role specialization or foraging niche divergence? Proc R Soc Lond B Biol Sci 217: 1283–1291
- Phillips R.A., Xavier J.C. and Croxall J.P. (2003). Effects of satelitte transmitters on albatrosses and petrels. *The Auk* 120: 1082-1090.
- Piatt I., and Sydeman W. (2007). Seabirds as indicators of marine ecosystems. Marine Ecology Progress Series 352:199–204.
- Pinaud D. (2008). Quantifying search effort of moving animals at several spatial scales using first-passage time analysis: effect of the structure of environment and tracking systems. – J. Appl. Ecol. 45: 91–99.
- Pinheiro J.C., & Bates D.M. (2000). Mixed-Effects Models in S and S-PLUS. Springer Verlag, New York, USA.

- Polovina J.J., Howell E., Kobayashi D.R., Seki M.P. (2001). The transition zone chlorophyll front, a dynamic global feature defining migration and forage habitat for marine resources. Prog Oceanogr 49:469–483
- Post D.M. (2002). Using stable isotopes to estimate trophic position: models, methods and assumptions. Ecological Society of America 83:703–718.
- Pyk T.M., Bunce A., Norman F.I. (2007). The influence of age on reproductive success and diet in Australasian gannets (*Morus serrator*) breeding at Pope's Eye, Port Phillip Bay, Victoria. Australian journal of zoology 55:267-274
- Quillfeldt P., McGill R., and Furness R. (2005). Diet and foraging areas of Southern Ocean seabirds and their prey inferred from stable isotopes: review and case study of Wilson's storm-petrel. Marine Ecology Progress Series 295:295–304
- Ramirez I., Geraldes P., Meirinho A., Amorim P., Paiva V.H. (2008). Important areas for seabirds in Portugal. Project LIFE04NAT/PT/000213 – Sociedade Portuguesa Para o Estudo das Aves. Lisboa.
- Ramos J.A., Granadeiro J., Phillips R.A., & Catry P. (2009). Flight morphology and foraging behaviour of male and female Cory's shearwaters, 111(3), 424–432
- Ramos J.A., Moniz Z., Solá E., & Monteiro L.R. (2003). Reproductive measures and chick provisioning of Cory's Shearwater *Calonectris diomedea borealis* in the Azores. Bird Study, 50(1), 47–54
- Ramos R., and González-Solís J. (2012). Trace me if you can: the use of intrinsic biogeochemical markers in marine top predators. Frontiers in Ecology and the Environment 10:258–266.
- Ramos R., González-Solís J., and Ruiz X. (2009). Linking isotopic and migratory patterns in a pelagic seabird. Oecologia 160:97–105.
- Ramos R., Granadeiro J.P., Nevoux M., Mougin J.L., Dias M.P., Catry P. (2012). Combined Spatio-Temporal Impacts of Climate and Longline Fisheries on the Survival of a Trans-Equatorial Marine Migrant. Plos One 7.
- Ramos R., Militão T., González-Solís J. and Ruiz X. (2009b). Moulting strategies of a long-distance migratory seabird, the Mediterranean Cory's Shearwater *Calonectris diomedea diomedea*. Ibis 151: 151-159.
- Roberts J.J., Best B.D., Dunn D.C., Treml EA., Halpin P.N. (2010). Marine geospatial ecology tools: an integrated framework for ecological geoprocessing with ArcGIS, Python, R, MATLAB, and C++. Environ Model Soft 25:1197–1207
- Robinson S.K., Wilcove D.S. (1994). Forest fragmentation in the temperate zone and its effects on migratory songbirds. Bird Conserv Int 4: 233–249.

- Rodrigues N.V., Maranhão P., Oliveira P. and Alberto J. (2008). Guia de espécies submarinas, Portugal–Berlengas. Instituto Politécnico de Leiria. Leiria, Portugal. 231 p.
- Roscales J.L., Gómez-Díaz E., Neves V., and González-Solís J. (2011). Trophic versus geographic structure in stable isotope signatures of pelagic seabirds breeding in the Northeast Atlantic. *Marine Ecol. Prog. Ser.* 434: 1-13
- Santos A.J.F.R., Azeiteiro U.M., Sousa F., and Alves F. (2012). The role of knowledge and the way of life of local inhabitants in sustainable development: an exploratory study on the impact of the Natural Reserve of the Berlengas Islands (Portugal) on the life of its local fishing community. J. Int. Coas. Zon. Man. 12 (4): 429-436.
- Scheffer M., Carpenter S., and Young B. (2005). Cascading effects of overfishing marine systems. Trends in Ecology and Evolution 20 (11): 579-581.
- Schreiber E.A., and Burger J. (2001). Biology of Marine Birds. CRC Press. Boca Raton, Florida, USA. 744 p.
- Shaffer S.A., Costa D.P., Weimerskirch H. (2003). Foraging effort in relation to the constraints of reproduction in free-ranging albatrosses. Funct. Ecol. 17, 66–74.
- Shaffer S.A., Tremblay Y., Weimerskirch H., Scott D. and others (2006). Migratory shearwaters integrate oceanic resources across the Pacific Ocean in an endless summer. Proc Natl Acad Sci USA 103:12799–12802
- Sherman K. (1993). Large marine ecosystems as global units for marine resource management – an ecological perspective. In: Sherman, K., Alexander, L.M. and Gold, B.D. (Eds). Large Marine Ecosystems V: Stress, Mitigation and Sustainability. AAAs Press. Washington, DC, USA. 408 p.
- Soares M.I.P. (2013). Foraging ecology strategies of Cory's Shearwater in Porto Santo Island (Master's thesis, Universidade de Coimbra, Portugal). 68 p.
- Spear L.B., Ballance L.T., Ainley D.G. (2001). Response of seabirds to termal boundaries in the tropical Pacific: the thermocline versus the Equatorial Front. Marine Ecology Progress Series 219:275-289
- Staniland I.J., Trathan P., Martin A.R., (2006). Consequences of prey distribution for the foraging behaviour of top predators. In: Staniland, I.J., Trathan, P.,Martin, A.R. (Eds.), Top Predators in Marine Ecosystems. Cambridge University Press, Cambridge, pp.131–142.

- Stenseth N.C., Ottersen G., Hurrell J.W., Mysterud A., and others (2003). Studying climate effects on ecology through the use of climate indices: the North Atlantic Oscillation, El Niño Southern Oscillation and beyond. Proc R Soc Lond B 270: 2087–2096
- Thaxter C.B., Daunt F., Hamer K.C., Watanuki Y. and others (2009). Sex-specific food provisioning in a monomorphic seabird, the common guillemot *Uria aalge*: nest defence, foraging efficiency or parental effort? J Avian Biol 40: 75–84
- Thibault J.C., Bretagnolle V., and Rabouam C. (1997). *Calonectris diomedea* Cory's Shearwater. Birds of the Western Palearctic Update 1:75–98.
- Towns D., Atkinson I.E., Daugherty C. (2006). Have the Harmful Effects of Introduced Rats on Islands been Exaggerated? Biol Invasions 8, 863-891.
- Tremblay Y., Bertrand S., Henry R., Kappes M.A., Costa D.P., Shaffer S.A. (2009). Analytical approaches to investigating seabird–environment interactions: a review. Marine Ecology Progress Series 391:153-163
- Tweddle J.F., Strutton P.G., Foley D.G., O'Higgins L., Wood A.M., Scott B., Everroad R.C., Peterson W.T., Cannon D., Hunter M., Forster Z. (2010). Relationships among upwelling, phytoplankton blooms, and phycotoxins in coastal Oregon shellfish Mar. Ecol. Prog. Ser., 405, pp. 131–145
- Votier S.C., Bearhop S., Witt M. J., Inger R., Thompson D., and Newton J. (2010). Individual responses of seabirds to commercial fisheries revealed using GPS tracking, stable isotopes and vessel monitoring systems. J. Appl. Ecol. 47:487–497.
- Votier S.C., Grecian W.J., Patrick S., Newton J. (2011). Inter-colony movements, atsea behaviour and foraging in an immature seabird: results from GPS-PPT tracking, radio-tracking and stable isotope analysis. Marine Biology 158: 355-362.
- Walther G.R., Post E., Convey P., Menzel A., Parmesan C., Beebee T.J.C., Fromentin J.M., Hoegh-Guldberg O. and Bairlein F. (2002). Ecological responses to recent climate change. Nature, 416, 389-395
- Warham J. (1990). The Petrels. Their Ecology and Breeding Systems. Academic Press. London, UK. 440 p.
- Warham J. (1996). The Behaviour, Population Biology and Physiology of the Petrels. Academic Press. London, UK 616 p.
- Waugh S., Filippi D., Fukuda A., Suzuki M., Higuchi H., Setiawan A. and Davis L. (2005). Foraging of royal albatrosses, *Diomedea epomophora*, from Otago

Peninsula and its relationships to fisheries. Can J Fish Aquat Sci 62: 1410-1421

- Weimerskirch H. (2007). Are seabirds foraging for unpredictable resources? Deep Sea Research Part II: Topical Studies in Oceanography 54:211–223.
- Weimerskirch H., (1995). Regulation of foraging trips and incubation routine in male and female Wandering Albatrosses. Oecologia 49:37–43.
- Weimerskirch H., and Jouventin P. (1990). Satellite tracking of Wandering albatrosses.
- Weimerskirch H., and Wilson R.P. (2000). Oceanic respite for Wandering Albatrosses. Nature 406: 955-956
- Weimerskirch H., Bonadonna F., Bailleul F., Mabille G., Dell'Omo G. and Lipp H.P. (2002). GPS tracking of foraging Albatrosses. Science 295: 1259
- Weimerskirch H., Cherel Y., Delord K., et al. (2014). Lifetime foraging patterns of the wandering albatross: Life on the move! Journal of Experimental Marine Biology and Ecology 450:68–78
- Weimerskirch H., Gault A., and Cherel Y. (2005a). Prey distribution and patchiness: Factors in foraging success and efficiency of Wandering Albatrosses. Ecology 86:2611–2622.
- Weimerskirch H., Le Corre M., Ropert-Coudert Y., et al. (2005b). The threedimensional flight of red-footed boobies: adaptations to foraging in a tropical environment? Proc R Soc B 272:53–61
- Weimerskirch H., Salamolard M., Sarrazin F., and Jouventin P. (1993). Foraging strategy of Wandering Albatrosses through the breeding: a study using satellite telemetry. Auk 110:325–342.
- Weimerskirch H., Shaffer S.A., Tremblay Y., Costa D.P. and others. (2009). Speciesand sex-specific differences in foraging behaviour and foraging zones in bluefooted and brown boobies in the Gulf of California. Mar Ecol Prog Ser 391: 267–278
- Weimerskirch, H., Pinaud D., Pawlowski F., Bost C.A. (2007). Does prey capture induce area-restricted search? A fine-scale study using GPS in a marine predator, the wandering albatross. Am. Nat. 170, 734–743.
- Werner A.C. (2010). Pre-breeding period in Cory's shearwater: bird quality and foraging behavior (unpublished Master's thesis, Universidade de Coimbra, Portugal). 82 p.

- Wetz M.S., and Wheeler P.A. (2004). Response of bacteria to simulated upwelling phytoplankton blooms Mar. Ecol. Prog. Ser., 272 (2004), pp. 49–57
- Wilcove D.S., & Wikelsk M. (2008). Going, going, gone: Is animal migration disappearing? PLoS Biology, 6(7), 1361–1364.
- Wiley A.E., Welch A.J., Ostrum P.H., James H.F., Stricker C.A., Fleischer R.C., Gandhi H., Adams J., Ainley D.G., Duvall F., Holmes N., Hu D., Judge S.W., Penniman J. & Swindle K. (2012). Foraging segregation and genetic divergence between geographically proximate colonies of a highly mobile seabird. Oecologia 168 (1): 119–130.
- Wilson R.P., Grémillet D., Syder J., Kierspel M.A.M., Garthe S., Weimerskirch H., Schäferneth C., Scolaro J.A., Bost C.A., Plötz J., Nel D. (2002). Remotesensing systems and seabirds: their use, abuse and potential for measuring marine environmental variables. Marine Ecology Progress Series 228:241-261
- Wilson R.P., Liebsch N., Davies I., Quintana F., Weimerskirch H., Storch S., Lucke K., Siebert U., Zankl S., Muller G. (2007). All at sea with animal tracks; methodological and analytical solutions for the resolution of movement. Deep Sea Research Part II: Topical Studies in Oceanography 54:193-210
- Wilson R.P., Putz K., Peters G., Culik B., Scolaro J.A., Charrassin J.B., Ropert-Coudert Y. (1997). Long-term attachment of transmitting and recording devices to penguins and other seabirds. Wildlife Society Bulletin 25, 101-106.
- Wittenberger J.F., Hunt G.L. (1985). The adaptive significance of coloniality in birds. In: Farner DS, King JR (eds) Avian Biology. Academic Press, San Diego, pp 1–78
- Wood S.N. & Augustin N.H. (2002). GAMs with integrated model selection using penalized regression splines and applications to environmental modelling. Ecological Modelling, 157, 157–177.
- Xavier J.C., Magalhães M.C., Mendonça A.S., Antunes M., Carvalho N., Machete M., Santos R.S., Paiva V.H., Hamer K.C. (2011). Changes in diet of Cory's Shearwaters *Calonectris diomedea* breeding in the Azores. Marine Ornithology 39, 129-134.
- Yamamoto M. (2011). The present state and ecology of Streaked Shearwater on Awalsland in Niigata. Aquabiology 33, 205–210 (in Japanese).
- Zimmer I., Ropert-Coudert Y., Kato A., et al. (2011). Does Foraging Performance Change with Age in Female Little Penguins (*Eudyptula minor*)? PLoS ONE.